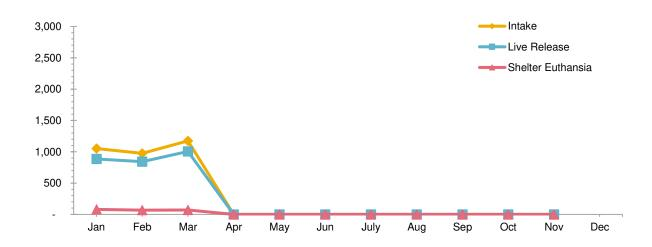
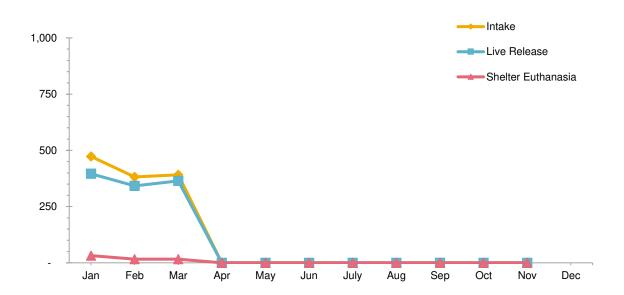
Animal Care & Control Team of Philadelphia 2019 Shelter Statistics - All Animals

	Jan	Feb	Mar	Apr	May	Jun	Jul	Aug	Sept	Oct	Nov	Dec	Total
Intake	1,052	975	1,174										3,201
Stray	704	671	855										2,230
Surrendered by Owner	300	262	283										845
Returns	37	32	32										101
Transferred In	11	10	4										25
Live Release	886	841	1,005										2,732
Adopted	323	364	358										1,045
Returned to Owner	73	67	108										248
Transferred to Rescue	426	321	421										1,168
Released	63	89	118										270
Non-Live Outcomes	139	111	127										377
Shelter Euthanasia	80	68	71										219
Owner Intended Euthanasia	49	34	35										118
Died	7	7	21										35
Missing	3	2	-										5
Asilomar Live Release Rate	91%	92%	92%										91%
Live Release Rate = Live Releas				er Intend	ded Eutha	anasia)							2170
ASPCA Live Release Rate	84%	86%	86%			<u> </u>							85%
Live Release Rate = Live Releas	se / Intak	е											
ACCT Live Release Rate	87%	89%	90%										89%
Live Release Rate = Live Releas	se / (Live	Release	+ Total	Euthan	ized)								
BFAS Save Rate	91%	92%	92%										92%
Best Friends Animal Society Sav	ve Rate =	(Intake	- Non-L	ive Outo	comes) / (Intake -	Owner I	ntended	Euthana	asia)			
Trap-Neuter-Return Services	140	23	126										289
Placed in Foster Care	66	93	157										316
Spay/Neuter Surgeries	509	316	529										1,354



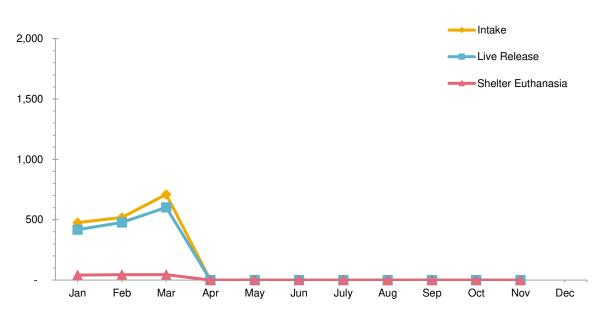
Animal Care & Control Team of Philadelphia 2019 Shelter Statistics - Dogs

	Jan	Feb	Mar	Apr	May	Jun	Jul	Aug	Sept	Oct	Nov	Dec	Total
Intake	473	382	391										1,246
Stray	332	261	282										875
Surrendered by Owner	119	105	92										316
Returns	17	11	15										43
Transferred In	5	5	2										12
Live Release	396	342	364										1,102
Adopted	100	151	130										381
Returned to Owner	67	54	76										197
Transferred to Rescue	229	137	158										524
Released	-	-	-										-
Non-Live Outcomes	56	40	32										128
Shelter Euthanasia	32	16	16										64
Owner Intended Euthanasia	23	24	14										61
Died	1	-	2										3
Missing	-	-	-										-
Asilomar Live Release Rate	92%	96%	95%										94%
Live Release Rate = Live Release				er Intend	ded Eutha	anasia)							94%
ASPCA Live Release Rate	84%	90%	93%										88%
Live Release Rate = Live Releas	se / Intak												
ACCT Live Release Rate	88%	90%	92%										90%
Live Release Rate = Live Releas	se / (Live	Release	+ Total	Euthan	ized)								
BFAS Save Rate	93%	96%	95%										94%
Best Friends Animal Society Sa	ve Rate =	(Intake	- Non-Li	ive Outo	comes) / (Intake -	Owner I	ntended	Euthana	asia)			
Placed in Foster Care	19	41	58										118
radea in rodior dare	19	71	50										110
Spay/Neuter Surgeries	173	109	129										411



Animal Care & Control Team of Philadelphia 2019 Shelter Statistics - Cats

	Jan	Feb	Mar	Apr	May	Jun	Jul	Aug	Sept	Oct	Nov	Dec	Total
Intake	476	519	710										1,705
Stray	322	360	515										1,197
Surrendered by Owner	130	133	176										439
Returns	20	21	17										58
Transferred In	4	5	2										11
Live Release	418	477	602										1,497
Adopted	223	213	228										664
Returned to Owner	6	13	32										51
Transferred to Rescue	126	162	224										512
Released	63	89	118										270
Non-Live Outcomes	74	60	81										215
Shelter Euthanasia	41	45	45										131
Owner Intended Euthanasia	25	10	20										55
Died	5	4	16										25
Missing	3	1	-										4
Asilomar Live Release Rate	90%	91%	91%										90%
Live Release Rate = Live Releas				er Intend	ded Eutha	anasia)							0070
ASPCA Live Release Rate	88%	92%	85%			<u> </u>							88%
Live Release Rate = Live Releas	e / Intak	е											
ACCT Live Release Rate	86%	90%	90%										89%
Live Release Rate = Live Releas	e / (Live	Release	+ Total	Euthan	ized)								
BFAS Save Rate	89%	90%	91%										90%
Best Friends Animal Society Sav	e Rate =	(Intake	- Non-L	ive Outo	comes) /	(Intake -	Owner I	ntended	Euthana	ısia)			
Trap-Neuter-Return Services	140	23	126										289
Shelter-Neuter-Return Services	63	89	118										270
Placed in Foster Care	47	52	99										198
Spay/Neuter Surgeries	336	207	400										943

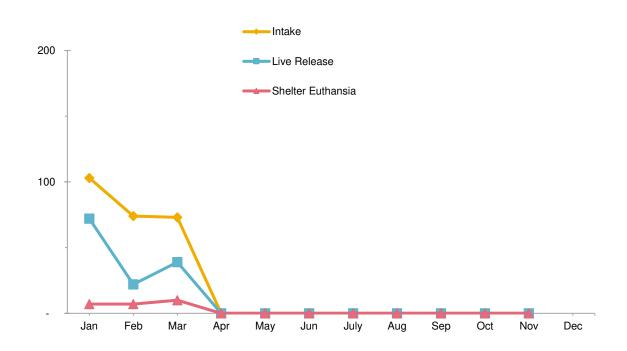


Animal Care & Control Team of Philadelphia 2019 Shelter Statistics - Small Animals & Wildlife

	Jan	Feb	Mar	Apr	May	Jun	Jul	Aug	Sept	Oct	Nov	Dec	Total
Intake	103	74	73										250
Stray/Wildlife	50	50	58										158
Surrendered by Owner	51	24	15										90
Returns	-	-	-										-
Transferred In	2	-	-										2
Live Release	72	22	39										133
Adopted	-	-	-										-
Returned to Owner	-	-	-										-
Transferred to Rescue	71	22	39										132
Released	1	-	-										1
Non-Live Outcomes	9	11	14										34
Shelter Euthanasia	7	7	10										24
Owner Intended Euthanasia	1	-	1										2
Died	1	3	3										7
Missing	-	1	-										1
RVS Required Euthanasia*	19	29	27										75

^{*}Pennsylvania law requires ACCT Philly to euthanize "rabies vector species" (RVS) which include raccoons, skunks, foxes, bats, coyotes, groundhogs, and other species designated by the Pennsylvania Game Commission.

•					_	_					_		
Asilomar Live Release Rate	90%	67%	75%										81%
Live Release Rate = Live Relea	se / (All C	Outcome	s - Own	er Inten	ded Euth	anasia)							
ASPCA Live Release Rate	70%	30%	53%										53%
Live Release Rate = Live Relea	se / Intak	е											
ACCT Live Release Rate	90%	76%	78%										84%
Live Release Rate = Live Relea	se / (Live	Release	+ Tota	Euthar	nized)								
BFAS Save Rate	92%	85%	82%										87%
Best Friends Animal Society Sa	ve Rate =	(Intake	- Non-L	ive Out	comes) /	(Intake	Owner	Intende	d Euthar	asia)			
Placed in Foster Care	-	-	-	-	_	-	-	-	-	-	-	-	-



Animal Care & Control Team of Philadelphia 2019 Shelter Statistics - Cats & Dogs

	Jan	Feb	Mar	Apr	May	Jun	Jul	Aug	Sept	Oct	Nov	Dec	Total
Intake	949	916	1,101										2,966
Stray	654	636	797										2,087
Surrendered by Owner	249	238	268										755
Returns	37	32	32										101
Transferred In	9	10	4										23
Live Release	814	834	966										2,614
Adopted	323	364	358										1,045
Returned to Owner	73	82	108										263
Transferred to Rescue	355	299	382										1,036
Released	63	89	118										270
Non-Live Outcomes	130	100	113										343
Shelter Euthanasia	73	61	61										195
Owner Intended Euthanasia	48	34	34										116
Died	6	4	18										28
Missing	3	1	-										4
Asilomar Live Release Rate	91%	93%	92%										92%
Live Release Rate = Live Relea	1 11			er Intend	ded Eutha	anasia)							
ASPCA Live Release Rate	86%	91%	88%										88%
Live Release Rate = Live Relea	se / Intak												
ACCT Live Release Rate	87%	90%	91%										89%
Live Release Rate = Live Relea	se / (Live	Release	+ Total	Euthan	ized)								
BFAS Save Rate	91%	93%	93%										92%
Best Friends Animal Society Sa	ve Rate =	(Intake	- Non-Li	ive Outo	comes) / (Intake - (Owner I	ntended	Euthana	asia)			
Placed in Foster Care	66	93	157										316
Spay/Neuter Surgeries	509	316	529										1,354

