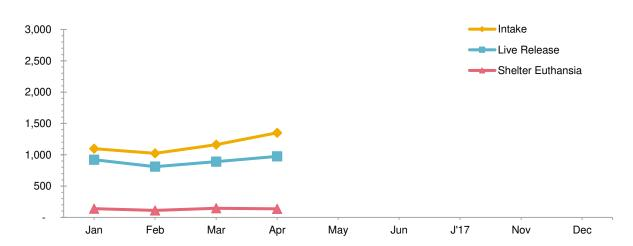
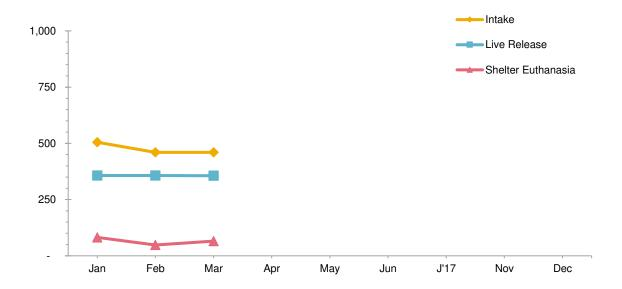
## Animal Care & Control Team of Philadelphia 2018 Shelter Statistics - All Animals

	Jan	Feb	Mar	Apr	May	Jun	Jul	Aug	Sept	Oct	Nov	Dec	Total
Intake	1,098	1,023	1,161	1,351	-	-	-	-	-	-	-	-	4,633
Stray	719	596	741	965	-	-	-	-	-	-	-	-	3,021
Surrendered by Owner	343	379	381	338	-	-	-	-	-	-	-	-	1,441
Returns	27	47	38	45	-	-	-	-	-	-	-	-	157
Transferred In	9	1	1	3	-	-	-	-	-	-	-	-	14
Live Release	920	810	891	974	-	-	-	-	-	-	-	-	3,595
Adopted	440	333	343	313	-	-	-	-	-	-	-	-	1,429
Returned to Owner	61	77	70	81	-	-	-	-	-	-	-	-	289
Transferred to Rescue	349	340	423	491	-	-	-	-	-	-	-	-	1,603
Released	70	60	55	89	-	-	-	-	-	-	-	-	274
Non-Live Outcomes	211	179	219	239	-	-	-	-	-	-	-	-	848
Shelter Euthanasia	140	112	146	138	-	-	-	-	-	-	-	-	536
Owner Intended Euthanasia	60	61	61	65	-	-	-	-	-	-	-	-	247
Died	8	5	9	36	-	-	-	-	-	-	-	-	58
Missing	3	1	3	-	-	-	-	-	-	-	-	-	7
Asilomar Live Release Rate	86%	87%	85%	85%									86%
Live Release Rate = Live Releas	se / (All C	Outcome	s - Own	er Intend	led Eutha	ınasia)							
ASPCA Live Release Rate	84%	79%	77%	72%									78%
Live Release Rate = Live Releas	e / Intak	e											
ACCT Live Release Rate	82%	82%	81%	83%									82%
Live Release Rate = Live Releas	e / (Live	Release	+ Tota	l Euthan	zed)								
BFAS Save Rate	85%	88%	86%	86%									86%
Best Friends Animal Society Sav	e Rate :	= (Intake	- Non-L	ive Outo	omes) / (	Intake -	Owner I	ntended	Euthana	asia)			
Tree Neuter Deture Comiese	447	4.40	400	00.4									054
Trap-Neuter-Return Services	117	140	190	204	-	-	-	-	-	-	-	-	651
Placed in Foster Care	69	114	102	111	-	-	-	-	-	-	-	-	396
Spay/Neuter Surgeries	614	524	560	591	-	-	-	-	-	-	-	-	2,289



## Animal Care & Control Team of Philadelphia 2018 Shelter Statistics - Dogs

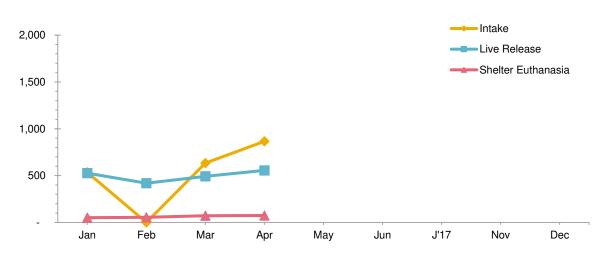
	Jan	Feb	Mar	Apr	May	Jun	Jul	Aug	Sept	Oct	Nov	Dec	Total
Intake	505	460	460	429	-	-	-	-	-	-	-	-	1,854
Stray	323	279	294	266									1,162
Surrendered by Owner	164	160	148	141									613
Returns	13	20	17	19									69
Transferred In	5	1	1	3									10
Live Release	357	357	356	333	-	-	-	-	-	-	-	-	1,403
Adopted	100	101	118	92									411
Returned to Owner	54	70	57	59									240
Transferred to Rescue	203	186	181	182									752
Released	-	-	-	-									-
Non-Live Outcomes	109	86	106	79	-	-	-	-	-	-	-	-	380
Shelter Euthanasia	82	48	65	46									241
Owner Intended Euthanasia	27	37	37	29									130
Died	-	1	2	4									7
Missing	-	-	2	-									2
Asilomar Live Release Rate	81%	88%	84%	87%									85%
Live Release Rate = Live Releas					ed Eutha	ınasia)							
ASPCA Live Release Rate	71%	78%	77%	78%									76%
Live Release Rate = Live Releas	se / Intak	е											
ACCT Live Release Rate	77%	81%	78%	82%									79%
Live Release Rate = Live Release	se / (Live	Release	+ Total	Euthani	zed)								
BFAS Save Rate	83%	88%	84%	88%									85%
Best Friends Animal Society Sa	ve Rate =	(Intake	- Non-Li	ve Outc	omes) / (	Intake - (	Owner I	ntended	Euthana	asia)			
Placed in Foster Care	11	15	18	12									56
Spay/Neuter Surgeries	175	148	152	149									624



<sup>\*</sup> Dog foster numbers were lower in April and May due to a suspension of the Lichter program and fast tracking dogs to the Everyday Adoption Center. The Lichter program resumed June 1.

## Animal Care & Control Team of Philadelphia 2018 Shelter Statistics - Cats

	Jan	Feb	Mar	Apr	May	Jun	Jul	Aug	Sept	Oct	Nov	Dec	Total
Intake	535	542	634	866	-	-	-	-	-	-	-	-	2,577
Stray	362	311	420	650									1,743
Surrendered by Owner	155	204	193	190									742
Returns	14	27	21	26									88
Transferred In	4	-	-	-									4
Live Release	527	419	492	556	-	-	-	-	-	-	-	-	1,994
Adopted	340	230	225	221									1,016
Returned to Owner	7	5	12	22									46
Transferred to Rescue	110	124	202	246									682
Released	70	60	53	67									250
Non-Live Outcomes	93	84	101	138	-	-	-	-	-	-	-	-	416
Shelter Euthanasia	51	55	72	74									252
Owner Intended Euthanasia	33	24	24	36									117
Died	7	4	4	28									43
Missing	2	1	1	-									4
Asilomar Live Release Rate	90%	87%	86%	84%									87%
Live Release Rate = Live Releas	e / (All C	Outcome	s - Owne	er Intend	led Eutha	anasia)							
ASPCA Live Release Rate	99%	77%	78%	64%		, 							77%
Live Release Rate = Live Releas		1174		0.70									,0
ACCT Live Release Rate	86%	84%	84%	83%									84%
Live Release Rate = Live Releas	e / (Live	Release	+ Total	Euthan	zed)								
BFAS Save Rate	88%	88%	87%	88%									88%
Best Friends Animal Society Sav	e Rate =	(Intake	- Non-Li	ve Outo	omes) / (	Intake -	Owner I	ntended	Euthana	asia)			
Trap-Neuter-Return Services	117	140	190	204									651
Shelter-Neuter-Return Services	70	60	53	67									250
Placed in Foster Care	58	99	84	99									340
Spay/Neuter Surgeries	439	376	408	442									1,665



## Animal Care & Control Team of Philadelphia 2018 Shelter Statistics - Small Animals & Wildlife

	Jan	Feb	Mar	Apr	May	Jun	Jul	Aug	Sept	Oct	Nov	Dec	Total
Intake	58	21	67	56	-	-	-	-	-	-	-	-	202
Stray/Wildlife	34	6	27	49									116
Surrendered by Owner	24	15	40	7									86
Returns	-	-	-	-									-
Transferred In	-	-	-	-									-
Live Release	36	34	43	85	-	-	-	-	-	-	-	-	198
Adopted	-	2	-	-									2
Returned to Owner	-	2	1	-									3
Transferred to Rescue	36	30	40	63									169
Released	-	-	2	22									24
Non-Live Outcomes	9	9	12	22	-	-	-	-	-	-	-	-	52
Shelter Euthanasia	7	9	9	18									43
Owner Intended Euthanasia	-	-	-	-									-
Died	1	-	3	4									8
Missing	1	-	-	-									1
RVS Required Euthanasia*	11	19	22	28									80

<sup>\*</sup>Pennsylvania law requires ACCT Philly to euthanize "rabies vector species" (RVS) which include raccoons, skunks, foxes, bats, coyotes, groundhogs, and other species designated by the Pennsylvania Game Commission.

Asilomar Live Release Rate	80%	79%	78%	79%								79%
Live Release Rate = Live Releas	se / (All C	utcomes	- Owne	er Intend	led Eutha	nasia)						
ASPCA Live Release Rate	62%	162%	64%	152%								98%
Live Release Rate = Live Releas	se / Intak	<b>=</b>										
ACCT Live Release Rate	84%	79%	83%	83%								82%
Live Release Rate = Live Releas	se / (Live	Release	+ Total	Euthan	zed)							
BFAS Save Rate	84%	57%	82%	61%								74%
Best Friends Animal Society Sav	/e Rate =	(Intake	- Non-L	ive Outo	omes) / (	Intake	- Owner	Intendec	l Euthan	asia)		
Best Friends Animal Society Sav	/e Rate =	(Intake	- Non-L	ive Outo	omes) / (	Intake	- Owner	Intended	I Euthan	asia)		
Placed in Foster Care	-	-	-	-								-

