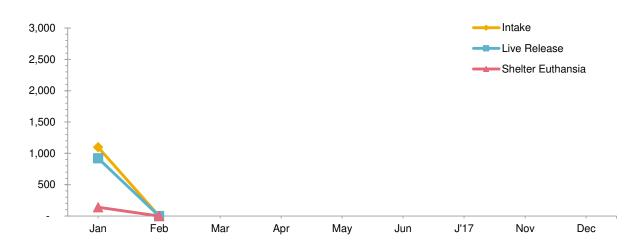
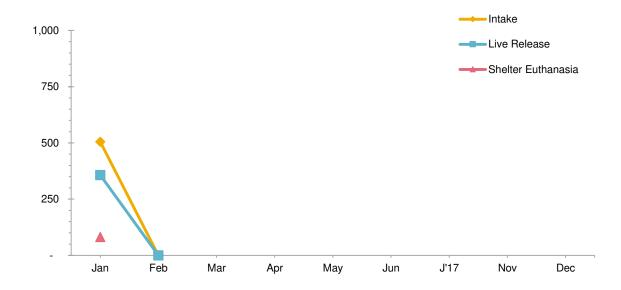
Animal Care & Control Team of Philadelphia 2018 Shelter Statistics - All Animals

	Jan	Feb	Mar	Apr	May	Jun	Jul	Aug	Sept	Oct	Nov	Dec	Total
Intake	1,098	-	-	-	-	-	-	-	-	-	-	-	1,098
Stray	719	-	-	-	-	-	-	-	-	-	-	-	719
Surrendered by Owner	343	-	-	-	-	-	-	-	-	-	-	-	343
Returns	27	-	-	-	-	-	-	-	-	-	-	-	27
Transferred In	9	-	-	-	-	-	-	-	-	-	-	-	9
Live Release	920	-	-	-	-	-	-	-	-	-	-	-	920
Adopted	440	-	-	-	-	-	-	-	-	-	-	-	440
Returned to Owner	61	-	-	-	-	-	-	-	-	-	-	-	61
Transferred to Rescue	349	-	-	-	-	-	-	-	-	-	-	-	349
Released	70	-	-	-	-	-	-	-	-	-	-	-	70
Non-Live Outcomes	211	-	-	_	_	_	_	_	_	-	_	-	211
Shelter Euthanasia	140	-	-	-	-	-	-	-	-	-	-	-	140
Owner Intended Euthanasia	60	-		-	-	-	-	-	-	-	-	-	60
Died	8	-	-	-	-	-	-	-	-	-	-	-	8
Missing	3	-	-	-	-	-	-	-	-	-	-	-	3
Asilomar Live Release Rate	86%												000/
Live Release Rate = Live Release		Outcome	s - Own	er Intend	ded Eutha	anasia)							86%
ACCT Live Release Rate	82%					,							82%
Live Release Rate = Live Release		Release	e + Tota	l Euthan	ized)								0270
BFAS Save Rate	85%				,								85%
Best Friends Animal Society Sa	ve Rate =	(Intake	- Non-L	ive Outo	comes) / (Intake -	Owner I	ntended	Euthana	ısia)			
T. N. I. D. I. O. I													
Trap-Neuter-Return Services	117	-	-	-	-	-	-	-	-	-	-	-	117
Placed in Foster Care	69	-	-	-	-	-	-	-	-	-	-	-	69
Spay/Neuter Surgeries	614	-	-	-	-	-	-	-	-	-	-	-	614



Animal Care & Control Team of Philadelphia 2018 Shelter Statistics - Dogs

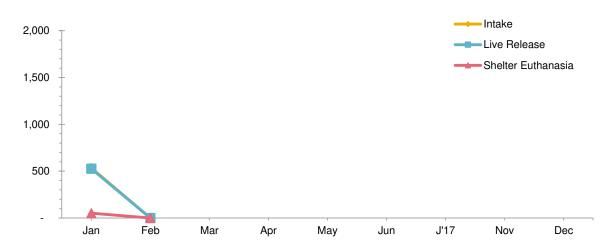
	Jan	Feb	Mar	Apr	May	Jun	Jul	Aug	Sept	Oct	Nov	Dec	Total
Intake	505	-	-	-	-	-	-	-	-	-	-	-	505
Stray	323												323
Surrendered by Owner	164												164
Returns	13												13
Transferred In	5												5
Live Release	357	-	-	-	-	-	-	-	-	-	-	-	357
Adopted	100												100
Returned to Owner	54												54
Transferred to Rescue	203												203
Released	-												-
Non-Live Outcomes	109	-	-	-	-	-	-	-	-	-	-	-	109
Shelter Euthanasia	82												82
Owner Intended Euthanasia	27												27
Died	-												-
Missing	-												-
Asilomar Live Release Rate	81%												81%
Live Release Rate = Live Releas		Outcome	s - Own	er Intend	led Eutha	anasia)							2172
ACCT Live Release Rate	77%												77%
Live Release Rate = Live Releas	e / (Live	Release	+ Total	Euthan	ized)								
BFAS Save Rate	83%												83%
Best Friends Animal Society Sav	e Rate =	(Intake	- Non-L	ive Outc	omes) / (Intake - (Owner I	ntended	Euthana	asia)			
Placed in Foster Care	11												11
Spay/Neuter Surgeries	175												175



^{*} Dog foster numbers were lower in April and May due to a suspension of the Lichter program and fast tracking dogs to the Everyday Adoption Center. The Lichter program resumed June 1.

Animal Care & Control Team of Philadelphia 2018 Shelter Statistics - Cats

	Jan	Feb	Mar	Apr	May	Jun	Jul	Aug	Sept	Oct	Nov	Dec	Total
Intake	535	-	-	-	-	-	-	-	-	-	-	-	535
Stray	362												362
Surrendered by Owner	155												155
Returns	14												14
Transferred In	4												4
Live Release	527	-	-	-	-	-	-	-	-	-	-	-	527
Adopted	340												340
Returned to Owner	7												7
Transferred to Rescue	110												110
Released	70												70
Non-Live Outcomes	93	-	-	-	-	-	-	-	-	-	-	-	93
Shelter Euthanasia	51												51
Owner Intended Euthanasia	33												33
Died	7												7
Missing	2												2
Asilomar Live Release Rate	90%												90%
Live Release Rate = Live Releas		Outcome	s - Own	er Intend	ded Eutha	anasia)							0070
ACCT Live Release Rate	86%					, 							86%
Live Release Rate = Live Releas		Release	e + Tota	l Euthan	ized)								0070
BFAS Save Rate	88%				,								88%
Best Friends Animal Society Sav	e Rate =	(Intake	- Non-L	ive Outo	comes) / (Intake -	Owner I	ntended	Euthana	asia)			
Trap-Neuter-Return Services	117												117
Shelter-Neuter-Return Services	70												70
Placed in Foster Care	58												58
Spay/Neuter Surgeries	439												439



Animal Care & Control Team of Philadelphia 2018 Shelter Statistics - Small Animals & Wildlife

	Jan	Feb	Mar	Apr	May	Jun	Jul	Aug	Sept	Oct	Nov	Dec	Total
Intake	58	-	-	-	-	-	-	-	-	-	-	-	58
Stray/Wildlife	34												34
Surrendered by Owner	24												24
Returns	-												-
Transferred In	-												-
Live Release	36	-	-	-	-	-	-	-	-	-	-	-	36
Adopted	-												-
Returned to Owner	-												-
Transferred to Rescue	36												36
Released	-												-
Non-Live Outcomes	9	-	-	-	-	-	-	-	-	-	-	-	9
Shelter Euthanasia	7												7
Owner Intended Euthanasia	-												-
Died	1												1
Missing	1												1
RVS Required Euthanasia*	11												11

^{*}Pennsylvania law requires ACCT Philly to euthanize "rabies vector species" (RVS) which include raccoons, skunks, foxes, bats, coyotes, groundhogs, and other species designated by the Pennsylvania Game Commission.

Asilomar Live Release Rate	80%											80%
Live Release Rate = Live Release	se / (All Out	comes -	Owner Inte	nded Euth	anasia)							
ACCT Live Release Rate	84%											84%
Live Release Rate = Live Release / (Live Release + Total Euthanized)												
BFAS Save Rate	84%											84%
Best Friends Animal Society Sa	ve Rate = (I	ntake - N	Ion-Live Οι	tcomes) /	(Intake -	Owner I	ntended	Euthan	asia)			
Placed in Foster Care	-											-

