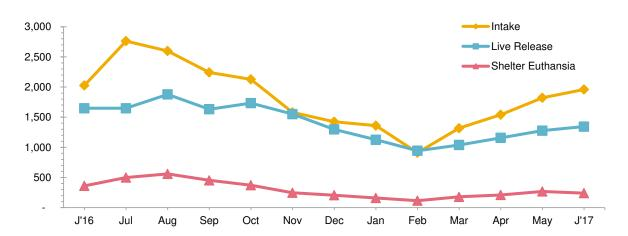
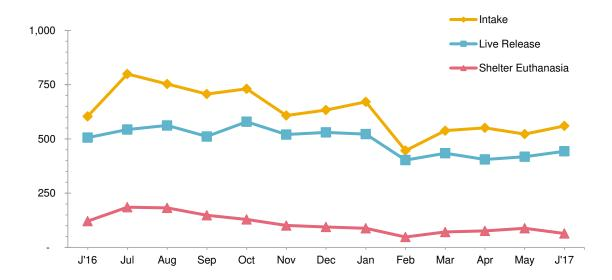
Animal Care & Control Team of Philadelphia 2017 Shelter Statistics - All Animals

	Jan	Feb	Mar	Apr	May	Jun	Jul	Aug	Sept	Oct	Nov	Dec	Total
Intake	1,360	912	1,318	1,542	1,821	1,959	-	-	-	-	-	-	8,912
Stray	720	488	761	976	1,234	1,271							5,450
Surrendered by Owner	572	376	496	501	531	630							3,106
Returns	62	42	59	62	54	56							335
Transferred In	6	6	2	3	2	2							21
Live Release	1,126	943	1,039	1,158	1,277	1,344	-	-	-	-	-	-	6,887
Adopted	516	430	407	398	355	574							2,680
Returned to Owner	98	70	81	105	82	65							501
Transferred to Rescue	454	377	503	581	653	561							3,129
Released	58	66	48	74	187	144							577
Non-Live Outcomes	258	197	258	288	397	366							1,764
Shelter Euthanasia	160	116	179	211	269	241							1,176
Owner Intended Euthanasia	91	71	68	60	68	75							433
Died	3	8	11	14	51	47							134
Missing	4	2	-	3	9	3							21
Asilomar Live Release Rate	87%	88%	85%	84%	80%	82%							84%
Live Release Rate = Live Rele	ase / (Al	Outcon	nes - Ow	ner Inte	nded Eutl	hanasia)							
ASPCA Live Release Rate	83%	103%	79%	75%	70%	69%							77%
Live Release Rate = Live Rele													
ACCT Live Release Rate Live Release Rate = Live Rele	82% ase / (Liv	83% e Relea	81% ase + To	81% tal Eutha	79% anized)	81%							81%
BFAS Save Rate	87%	85%	85%	85%	81%	85%							84%
Best Friends Animal Society S	ave Rate	e = (Intal	ke - Non	-Live Ou	tcomes) /	(Intake -	- Owner	Intende	ed Eutha	nasia)			
Trap-Neuter-Return Services	150	262	192	212	245	282	_	_	_	_	_	_	1,343
·		202	192	212	240		-	_	-	-	_	_	1,040
Placed in Foster Care	85	93	99	166	279	355	-	-	-	-	-	-	1,077
Spay/Neuter Surgeries	514	542	583	549	621	788	-	-	-	-	-	-	3,597



Animal Care & Control Team of Philadelphia 2017 Shelter Statistics - Dogs

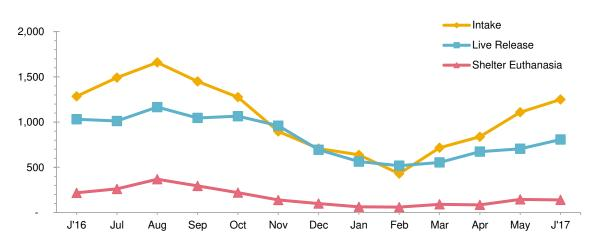
	Jan	Feb	Mar	Apr	May	Jun	Jul	Aug	Sept	Oct	Nov	Dec	Total
Intake	671	446	538	551	522	560	-	-	-	-	-	-	3,288
Stray	375	264	293	297	290	310							1,829
Surrendered by Owner	262	164	220	232	209	224							1,311
Returns	30	14	24	20	22	24							134
Transferred In	4	4	1	2	1	2							14
Live Release	522	402	434	405	418	443	-	-	-	-	-	-	2,624
Adopted	143	126	107	98	115	144							733
Returned to Owner	91	58	71	88	70	50							428
Transferred to Rescue	288	218	256	219	233	249							1,463
Released	-	-	-	-	-	-							-
Non-Live Outcomes	141	84	106	110	111	102	-	-	-	-	-	-	654
Shelter Euthanasia	88	48	71	76	88	64							435
Owner Intended Euthanasia	50	32	35	34	22	35							208
Died	1	3	-	-	1	3							8
Missing	2	1	-	-	-	-							3
Asilomar Live Release Rate	85%	89%	86%	84%	82%	87%							85%
Live Release Rate = Live Rele	ase / (All	Outcom	nes - Ow	ner Inter	nded Euth	nanasia)							
ASPCA Live Release Rate	78%	90%	81%	74%	80%	79%							80%
Live Release Rate = Live Rele	ase / Inta	ake											
ACCT Live Release Rate	79%	83%	80%	79%	79%	82%							80%
Live Release Rate = Live Rele	ase / (Liv	e Relea	se + To	tal Eutha	anized)								
BFAS Save Rate	85%	87%	86%	85%	82%	87%							86%
Best Friends Animal Society S	ave Rate	= (Intak	ke - Non	-Live Ou	tcomes) /	(Intake	- Owne	r Intende	ed Eutha	nasia)			
Placed in Foster Care	15	28	32	9	4*	10							94
Spay/Neuter Surgeries	141	113	132	130	167	127							810



^{*} Dog foster numbers were lower in April and May due to a suspension of the Lichter program and fast tracking dogs to the Everyday Adoption Center. The Lichter program resumed June 1.

Animal Care & Control Team of Philadelphia 2017 Shelter Statistics - Cats

	Jan	Feb	Mar	Apr	May	Jun	Jul	Aug	Sept	Oct	Nov	Dec	Total
Intake	638	430	716	838	1,109	1,250	-	-	-	-	-	-	4,981
Stray	314	203	424	537	794	850							3,122
Surrendered by Owner	292	197	256	258	282	368							1,653
Returns	30	28	35	42	32	32							199
Transferred In	2	2	1	1	1	-							7
Live Release	563	518	554	673	705	807	-	-	-	-	-	-	3,820
Adopted	373	302	298	300	240	430							1,943
Returned to Owner	7	12	8	17	12	15							71
Transferred to Rescue	131	138	213	302	328	223							1,335
Released	52	66	35	54	125	139							471
Non-Live Outcomes	108	103	132	125	231	225	-	-	-	-	-	-	924
Shelter Euthanasia	63	60	91	85	145	140							584
Owner Intended Euthanasia	41	38	32	25	46	40							222
Died	2	4	9	13	34	42							104
Missing	2	1	-	2	6	3							14
Asilomar Live Release Rate	89%	89%	85%	87%	79%	81%							84%
Live Release Rate = Live Rele													3 1 / 3
ASPCA Live Release Rate	88%		77%	80%	64%	65%							77%
Live Release Rate = Live Rele	ase / Inta	ake											
ACCT Live Release Rate	84%	84%	82%	86%	79%	82%							83%
Live Release Rate = Live Rele	ase / (Liv	ve Relea	se + Tot	al Eutha	anized)								
BFAS Save Rate	89%	83%	85%	88%	83%	85%							85%
Best Friends Animal Society S	ave Rate	e = (Intak	e - Non-	Live Ou	tcomes) /	(Intake	- Owne	r Intende	ed Eutha	nasia)			
Trap-Neuter-Return Services	150	262	192	212	245	282		_	_	_			1,343
·	130	202	192	212	243	202	-	_		-	-		1,343
Placed in Foster Care	68	65	67	157	275	345	-	-	-	-	-	-	977
Spay/Neuter Surgeries	373	429	451	419	454	661	-	-	-	-	-	-	2,787



Animal Care & Control Team of Philadelphia 2017 Shelter Statistics - Small Animals & Wildlife

	Jan	Feb	Mar	Apr	May	Jun	Jul	Aug	Sept	Oct	Nov	Dec	Total
Intake	51	36	64	153	190	149	-	-	-	-	-	-	643
Stray/Wildlife	31	21	44	142	150	111							499
Surrendered by Owner	18	15	20	11	40	38							142
Returns	2	-	-	-	-	-							2
Transferred In	-	-	-	-	-	-							-
Live Release	41	23	51	80	154	94	-	-	-	-	-	-	443
Adopted	-	2	2	-	-	-							4
Returned to Owner	-	-	2	-	-	-							2
Transferred to Rescue	35	21	34	60	92	89							331
Released	6	-	13	20	62	5							106
Non-Live Outcomes	9	10	20	53	55	39	-	-	-	-	-	-	186
Shelter Euthanasia	9	8	17	50	36	37							157
Owner Intended Euthanasia	-	1	1	1	-	-							3
Died	-	1	2	1	16	2							22
Missing	-	-	-	1	3	-							4
RVS Required Euthanasia*	20	25	18	18	47	44							172

^{*}Pennsylvania law requires ACCT Philly to euthanize "rabies vector species" (RVS) which include raccoons, skunks, foxes, bats, coyotes, groundhogs, and other species designated by the Pennsylvania Game Commission.

Asilomar Live Release Rate	82%	72%	73%	61%	74%	71%								71%
Live Release Rate = Live Release / (All Outcomes - Owner Intended Euthanasia)														
ASPCA Live Release Rate	80%	64%	80%	52%	81%	63%								69%
Live Release Rate = Live Rele	ase / Inta	ke												
ACCT Live Release Rate	82%	72%	74%	61%	81%	72%								73%
Live Release Rate = Live Rele	ase / (Liv	e Relea	se + Tota	al Euthar	nized)									
BFAS Save Rate	82%	74%	70%	66%	71%	74%								71%
Best Friends Animal Society Save Rate = (Intake - Non-Live Outcomes) / (Intake - Owner Intended Euthanasia)														
Placed in Foster Care	2	-	-	-	-	-	-	-	-	-	-	-		2

