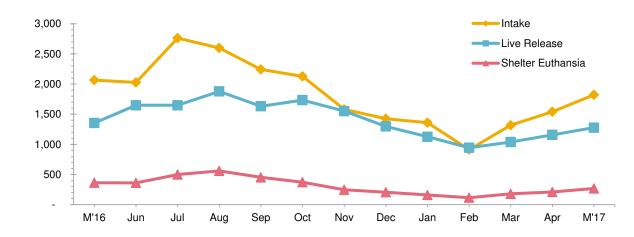
## Animal Care & Control Team of Philadelphia 2017 Shelter Statistics - All Animals

	Jan	Feb	Mar	Apr	May	Jun	Jul	Aug	Sept	Oct	Nov	Dec	Total
Intake	1,360	912	1,318	1,542	1,821	-	-	-	-	-	-	-	6,953
Stray	720	488	761	976	1,234								4,179
Surrendered by Owner	572	376	496	501	531								2,476
Returns	62	42	59	62	54								279
Transferred In	6	6	2	3	2								19
Live Release	1,126	943	1.039	1,158	1,277	-	-	-	-	-	-	-	5,543
Adopted	516	430	407	398	355								2,106
Returned to Owner	98	70	81	105	82								436
Transferred to Rescue	454	377	503	581	653								2,568
Released	58	66	48	74	187								433
Non-Live Outcomes	258	197	258	288	397								1,398
Shelter Euthanasia	160	116	179	211	269								935
Owner Intended Euthanasia	91	71	68	60	68								358
Died	3	8	11	14	51								87
Missing	4	2	-	3	9								18
								_					
Asilomar Live Release Rate	87%	88%			80%								84%
Live Release Rate = Live Rel						nanasia)							
ASPCA Live Release Rate	83%	103%	79%	75%	70%								80%
Live Release Rate = Live Rel	ease / Inta	ake											
ACCT Live Release Rate	82%	83%			79%								81%
Live Release Rate = Live Rel	ease / (Liv	e Relea	ase + To	tal Eutha	anized)								
BFAS Save Rate	87%	85%	85%	85%	81%								84%
Best Friends Animal Society S	Save Rate	= (Inta	ke - Non	-Live Ou	tcomes) /	(Intake	- Owne	r Intende	d Eutha	nasia)			

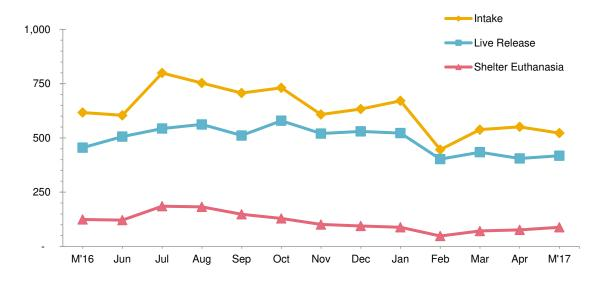
Trap-Neuter-Return Services	150	262	192	212	245	-	-	-	-	-	-	-	1,061
Placed in Foster Care	85	93	99	166	279	-	-	-	-	-	-	-	722
Spay/Neuter Surgeries	514	542	583	549	621	-	-	-	-	-	-	-	2,809



## Animal Care & Control Team of Philadelphia 2017 Shelter Statistics - Dogs

	Jan	Feb	Mar	Apr	May	Jun	Jul	Aug	Sept	Oct	Nov	Dec	Total
Intake	671	446	538	551	522	-	-	-	-	-	-	-	2,728
Stray	375	264	293	297	290								1,519
Surrendered by Owner	262	164	220	232	209								1,087
Returns	30	14	24	20	22								110
Transferred In	4	4	1	2	1								12
Live Release	522	402	434	405	418	-	-	-	-	-	-	-	2,181
Adopted	143	126	107	98	115								589
Returned to Owner	91	58	71	88	70								378
Transferred to Rescue	288	218	256	219	233								1,214
Released	-	-	-	-	-								-
Non-Live Outcomes	141	84	106	110	111								552
Shelter Euthanasia	88	48	71	76	88								371
Owner Intended Euthanasia	50	32	35	34	22								173
Died	1	3	-	-	1								5
Missing	2	1	-	-	-								3
Asilomar Live Release Rate	85%	89%	86%	84%	82%								85%
Live Release Rate = Live Rele	ease / (All	Outcom	nes - Ow	ner Inter	nded Euth	nanasia)							
ASPCA Live Release Rate	78%	90%	81%	74%	80%								80%
Live Release Rate = Live Rele	ease / Inta	ake											
ACCT Live Release Rate	79%	83%	80%	79%	79%								80%
Live Release Rate = Live Rele	ease / (Liv	ve Relea	ise + Tot	al Eutha	anized)								
BFAS Save Rate	85%	87%	86%	85%	82%								85%
Best Friends Animal Society S	Save Rate	= (Intal	ke - Non-	Live Ou	tcomes) /	(Intake	- Owne	r Intende	ed Eutha	nasia)			
Placed in Foster Care	15	28	32	9	4*								84

Placed in Foster Care	15	28	32	9	4*				84
Spay/Neuter Surgeries	141	113	132	130	167				683

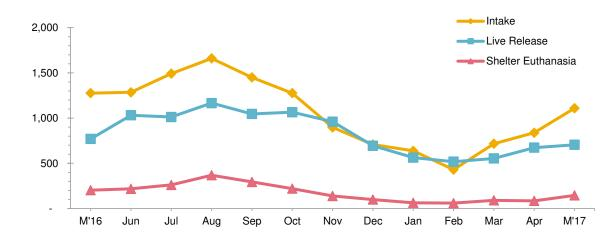


\* Dog foster numbers were lower in April and May due to a suspension of the Lichter program and fast tracking dogs to the Everyday Adoption Center. The Lichter program resumed June 1.

## Animal Care & Control Team of Philadelphia 2017 Shelter Statistics - Cats

	Jan	Feb	Mar	Apr	May	Jun	Jul	Aug	Sept	Oct	Nov	Dec	Total
Intake	638	430	716	838	1,109	-	-	-	-	-	-	-	3,731
Stray	314	203	424	537	794								2,272
Surrendered by Owner	292	197	256	258	282								1,285
Returns	30	28	35	42	32								167
Transferred In	2	2	1	1	1								7
Live Release	563	518	554	673	705	-	-	-	-	-	-	-	3,013
Adopted	373	302	298	300	240								1,513
Returned to Owner	7	12	8	17	12								56
Transferred to Rescue	131	138	213	302	328								1,112
Released	52	66	35	54	125								332
Non-Live Outcomes	108	103	132	125	231	-	-	-	-	-	-	-	699
Shelter Euthanasia	63	60	91	85	145								444
Owner Intended Euthanasia	41	38	32	25	46								182
Died	2	4	9	13	34								62
Missing	2	1	-	2	6								11
Asilomar Live Release Rate	89%	89%	85%	87%	79%								85%
Live Release Rate = Live Rele						nanasia)							0078
ASPCA Live Release Rate	88%	120%	77%	80%	64%	ianaoia)							81%
Live Release Rate = Live Rele			1170	0070	0470								0170
ACCT Live Release Rate	84%	84%	82%	86%	79%								83%
Live Release Rate = Live Rele													
BFAS Save Rate	89%	83%	85%	88%	83%								85%
Best Friends Animal Society S	ave Rate	= (Intak	ke - Non-	Live Ou	tcomes) /	(Intake	- Ownei	r Intende	ed Eutha	nasia)			

Trap-Neuter-Return Services	150	262	192	212	245	-	-	-	-	-	-	-	1,061
Placed in Foster Care	68	65	67	157	275	-	-	-	-	-	-	-	632
Spay/Neuter Surgeries	373	429	451	419	454	-	-	-	-	-	-	-	2,126



## Animal Care & Control Team of Philadelphia 2017 Shelter Statistics - Small Animals & Wildlife

	Jan	Feb	Mar	Apr	May	Jun	Jul	Aug	Sept	Oct	Nov	Dec	Total
Intake	51	36	64	153	190	-	-	-	-	-	-	-	494
Stray/Wildlife	31	21	44	142	150								388
Surrendered by Owner	18	15	20	11	40								104
Returns	2	-	-	-	-								2
Transferred In	-	-	-	-	-								-
Live Release	41	23	51	80	154	-	-	-	-	-	-	-	349
Adopted	-	2	2	-	-								4
Returned to Owner	-	-	2	-	-								2
Transferred to Rescue	35	21	34	60	92								242
Released	6	-	13	20	62								101
Non-Live Outcomes	9	10	20	53	55	-	-	-	-	-	-	-	147
Shelter Euthanasia	9	8	17	50	36								120
Owner Intended Euthanasia	-	1	1	1	-								3
Died	-	1	2	1	16								20
Missing	-	-	-	1	3								4
RVS Required Euthanasia*	20	25	18	18	47								128
Asilomar Live Release Rate	82%	72%	73%	61%	74%								71%
Live Release Rate = Live Rele						hanasia	)						7170
ASPCA Live Release Rate	80%	64%	80%	52%	81%		,						71%
Live Release Rate = Live Rele			0070	0270	0.70								
ACCT Live Release Rate	82%		74%	61%	81%								74%
Live Release Rate = Live Rele	ease / (Li	ve Relea	se + To	tal Eutha	anized)								
BFAS Save Rate	82%	74%	70%	66%	71%								71%
Best Friends Animal Society S	ave Rate	e = (Intak	e - Non	-Live Ou	tcomes) /	(Intake	- Owne	r Intende	ed Eutha	ınasia)			
Placed in Foster Care	2	-	-	-	-	-	-	-	-	-	-	-	2
					→ Ir	ntake		1		1	1		_
200 _						ive Rele	220						
				*			Euthansia	_					
-					3		unansia	1					
100 -													
_	,	-										-	<b>—</b> ,,
	M'16	Jun	Jul	Aug	Sep	Oct	Nov	Dec	Jan	Feb	Mar	Apr	M'17