Animal Care & Control Team of Philadelphia 2016 Shelter Statistics - All Animals

	Jan	Feb	Mar	Apr	May	Jun	Jul	Aug	Sept	Oct	Nov	Dec	Total
Intake	1,428	1,344	1,488	2,236	2,063	2,026	2,763	2,599	2,294	2,282	1,776	-	21,971
Stray	858	739	826	1,086	1,363	1,322	1,659	1,657	1,456	1,436	1,061		13,336
Surrendered by Owner	562	597	641	1,141	680	670	1,096	930	812	837	709		8,474
Transferred In	8	8	21	9	20	34	8	12	26	9	6		161
Live Release	1,173	1,161	1,177	1,292	1,772	1,631	1,648	1,878	1,630	1,733	1,541	-	16,636
Adopted	564	505	466	502	446	746	731	782	670	798	693		6,903
Returned to Owner	90	66	97	125	93	93	116	113	105	134	103		1,135
Transferred to Rescue	438	513	548	601	1,135	707	637	736	735	665	649		7,364
Released	81	77	66	64	98	85	164	247	134	136	96		1,248
Non-Live Outcomes	294	307	333	395	526	507	613	681	584	470	318	-	4,985
Shelter Euthanasia	229	228	265	262	359	361	499	560	454	372	248		3,794
Owner Intended Euthanasia	42	57	37	33	40	41	45	54	46	37	36		468
Died	18	10	17	42	57	65	54	56	71	50	29		469
Missing	22	29	33	86	129	110	15	11	13	11	5		464
Live Release Rate	81%		80%	81%		80%	75%	75%	77%	81%	84%		80%

Live Release Rate = Live Release / (Live Release + Total Euthanized)

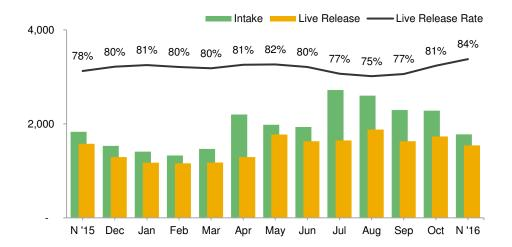
The September Live Release Rate does not include 47 animals that died or were lost in care, 216 animals that were dead on arrival, or 23 animals that were rabies vector species.

BFAS Save Rate 82% 81% 80% 84% 76% 77% 79% 75% 76% 81% 84% 79%

Best Friends Animal Society Save Rate = (Intake - Non-Live Outcomes) / (Intake - Owner Intended Euthanasia)

Month End Animal Count
Placed in Foster Care
Spay/Neuter Surgeries

1,772	1,650	1,628	2,169	1,935	1,823	2,026	1,512	1,574	1,472	1,191	n/a
132	96	123	280	367	329	461	467	466	291	220	3,250
537	514	545	547	590	797	766	1,173	933	793	721	7,916



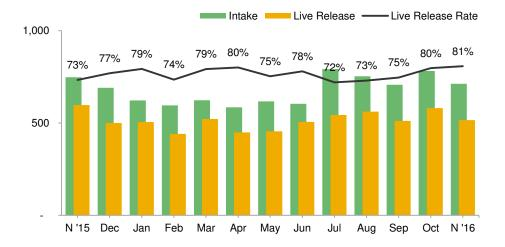
Animal Care & Control Team of Philadelphia 2016 Shelter Statistics - Dogs

Jan	Feb	Mar	Apr	May	Jun	Jul	Aug	Sept	Oct	Nov	Dec	Total
622	595	623	585	617	604	792	753	707	782	712	-	7,392
320	297	327	324	328	332	419	419	388	424	350		3,928
298	293	289	254	282	269	369	330	306	357	362		3,409
4	5	7	7	7	3	4	4	13	1	-		55
505	441	522	449	455	506	543	562	511	581	516	-	5,591
173	142	174	148	133	181	197	185	155	180	154		1,822
77	54	88	108	84	74	94	93	83	101	64		920
255	245	260	193	238	251	252	284	273	300	298		2,849
n/a	n/a	n/a	n/a	n/a	n/a	n/a	n/a	n/a	n/a	n/a	n/a	n/a
133	169	138	114	155	145	216	211	175	156	125	-	1,737
104	123	117	91	125	121	185	181	148	129	101		1,425
28	36	20	21	24	22	23	29	26	19	22		270
1	5	1	-	1	2	5	1	-	3	-		19
-	5	-	2	5	-	3	-	1	5	2		23
79%	74%	79%	80%	75%	78%	72%	73%	75%	80%	81%		77%
	622 320 298 4 505 173 77 255 n/a 133 104 28 1	622 595 320 297 298 293 4 5 505 441 173 142 77 54 255 245 n/a n/a 133 169 104 123 28 36 1 5 - 5	622 595 623 320 297 327 298 293 289 4 5 7 505 441 522 173 142 174 77 54 88 255 245 260 n/a n/a n/a 133 169 138 104 123 117 28 36 20 1 5 1 - 5 -	622 595 623 585 320 297 327 324 298 293 289 254 4 5 7 7 505 441 522 449 173 142 174 148 77 54 88 108 255 245 260 193 n/a n/a n/a n/a 133 169 138 114 104 123 117 91 28 36 20 21 1 5 1 5 - 2	622 595 623 585 617 320 297 327 324 328 298 293 289 254 282 4 5 7 7 7 505 441 522 449 455 173 142 174 148 133 77 54 88 108 84 255 245 260 193 238 n/a n/a n/a n/a n/a 133 169 138 114 155 104 123 117 91 125 28 36 20 21 24 1 5 1 - 1 - 5 - 2 5	622 595 623 585 617 604 320 297 327 324 328 332 298 293 289 254 282 269 4 5 7 7 7 3 505 441 522 449 455 506 173 142 174 148 133 181 77 54 88 108 84 74 255 245 260 193 238 251 n/a n/a n/a n/a n/a 133 169 138 114 155 145 104 123 117 91 125 121 28 36 20 21 24 22 1 5 1 - 1 2 - 5 - 2 5 -	622 595 623 585 617 604 792 320 297 327 324 328 332 419 298 293 289 254 282 269 369 4 5 7 7 7 3 4 505 441 522 449 455 506 543 173 142 174 148 133 181 197 77 54 88 108 84 74 94 255 245 260 193 238 251 252 n/a n/a n/a n/a n/a n/a n/a 133 169 138 114 155 145 216 104 123 117 91 125 121 185 28 36 20 21 24 22 23 1 5 1 -<	622 595 623 585 617 604 792 753 320 297 327 324 328 332 419 419 298 293 289 254 282 269 369 330 4 5 7 7 7 3 4 4 505 441 522 449 455 506 543 562 173 142 174 148 133 181 197 185 77 54 88 108 84 74 94 93 255 245 260 193 238 251 252 284 n/a n/a n/a n/a n/a n/a n/a n/a 133 169 138 114 155 145 216 211 104 123 117 91 125 121 185 181	622 595 623 585 617 604 792 753 707 320 297 327 324 328 332 419 419 388 298 293 289 254 282 269 369 330 306 4 5 7 7 7 3 4 4 13 505 441 522 449 455 506 543 562 511 173 142 174 148 133 181 197 185 155 77 54 88 108 84 74 94 93 83 255 245 260 193 238 251 252 284 273 n/a n/a n/a n/a n/a n/a n/a 174 133 169 138 114 155 145 216 211 175	622 595 623 585 617 604 792 753 707 782 320 297 327 324 328 332 419 419 388 424 298 293 289 254 282 269 369 330 306 357 4 5 7 7 7 3 4 4 13 1 505 441 522 449 455 506 543 562 511 581 173 142 174 148 133 181 197 185 155 180 77 54 88 108 84 74 94 93 83 101 255 245 260 193 238 251 252 284 273 300 n/a n/a n/a n/a n/a n/a n/a 1/a 133 169	622 595 623 585 617 604 792 753 707 782 712 320 297 327 324 328 332 419 419 388 424 350 298 293 289 254 282 269 369 330 306 357 362 4 5 7 7 7 3 4 4 13 1 - 505 441 522 449 455 506 543 562 511 581 516 173 142 174 148 133 181 197 185 155 180 154 77 54 88 108 84 74 94 93 83 101 64 255 245 260 193 238 251 252 284 273 300 298 n/a n/a n/a	622 595 623 585 617 604 792 753 707 782 712 - 320 297 327 324 328 332 419 419 388 424 350 298 293 289 254 282 269 369 330 306 357 362 4 5 7 7 7 3 4 4 13 1 - 505 441 522 449 455 506 543 562 511 581 516 - 173 142 174 148 133 181 197 185 155 180 154 77 54 88 108 84 74 94 93 83 101 64 255 245 260 193 238 251 252 284 273 300 298 n/a

Live Release Rate = Live Release / (Live Release + Total Euthanized)

The September Live Release Rate does not include 2 animals that died or was lost in care or 104 animals that were dead on arrival.

Month End Animal Count	222	206	170	192	200	154	194	178	191	186	150	n/a
Placed in Foster Care	35	23	17	19	15	16	24	16	18	29	25	237
Spay/Neuter Surgeries	140	166	168	170	124	156	151	177	147	156	166	1,721



Animal Care & Control Team of Philadelphia 2016 Shelter Statistics - Cats

Jan	Feb	Mar	Apr	May	Jun	Jul	Aug	Sept	Oct	Nov	Dec	Total
753	679	787	1,048	1,274	1,285	1,491	1,660	1,451	1,366	971	-	12,765
507	407	447	674	903	873	981	1,106	950	909	645		8,402
242	269	326	372	360	383	506	547	488	449	320		4,262
4	3	14	2	11	29	4	7	13	8	6		101
619	646	587	710	771	1.033	998	1.159	1.044	1.065	954	-	9,586
387	360	291	353	309	562	526	585	512	613	536		5,034
13	12	8	17	9	19	22	19	22	33	39		213
147	212	235	285	372	382	350	365	405	308	304		3,365
72	62	53	55	81	70	100	190	105	111	75		974
157	131	184	256	312	314	342	444	398	288	181	-	3,007
123	98	142	153	203	217	261	357	295	220	139		2,208
13	21	17	11	15	19	22	25	20	18	14		195
17	5	13	40	52	61	47	53	71	44	27		430
4	7	12	52	42	17	12	9	12	6	1		174
82%	84%	79%	81%	78%	81%	78%	75%	77%	82%	86%		80%
	753 507 242 4 619 387 13 147 72 157 123 13 17 4	753 679 507 407 242 269 4 3 619 646 387 360 13 12 147 212 72 62 157 131 123 98 13 21 17 5 4 7	753 679 787 507 407 447 242 269 326 4 3 14 619 646 587 387 360 291 13 12 8 147 212 235 72 62 53 157 131 184 123 98 142 13 21 17 17 5 13 4 7 12	753 679 787 1,048 507 407 447 674 242 269 326 372 4 3 14 2 619 646 587 710 387 360 291 353 13 12 8 17 147 212 235 285 72 62 53 55 157 131 184 256 123 98 142 153 13 21 17 11 17 5 13 40 4 7 12 52	753 679 787 1,048 1,274 507 407 447 674 903 242 269 326 372 360 4 3 14 2 11 619 646 587 710 771 387 360 291 353 309 13 12 8 17 9 147 212 235 285 372 72 62 53 55 81 157 131 184 256 312 123 98 142 153 203 13 21 17 11 15 17 5 13 40 52 4 7 12 52 42	753 679 787 1,048 1,274 1,285 507 407 447 674 903 873 242 269 326 372 360 383 4 3 14 2 11 29 619 646 587 710 771 1,033 387 360 291 353 309 562 13 12 8 17 9 19 147 212 235 285 372 382 72 62 53 55 81 70 157 131 184 256 312 314 123 98 142 153 203 217 13 21 17 11 15 19 17 5 13 40 52 61 4 7 12 52 42 17	753 679 787 1,048 1,274 1,285 1,491 507 407 447 674 903 873 981 242 269 326 372 360 383 506 4 3 14 2 11 29 4 619 646 587 710 771 1,033 998 387 360 291 353 309 562 526 13 12 8 17 9 19 22 147 212 235 285 372 382 350 72 62 53 55 81 70 100 157 131 184 256 312 314 342 123 98 142 153 203 217 261 13 21 17 11 15 19 22 17 5 13	753 679 787 1,048 1,274 1,285 1,491 1,660 507 407 447 674 903 873 981 1,106 242 269 326 372 360 383 506 547 4 3 14 2 11 29 4 7 619 646 587 710 771 1,033 998 1,159 387 360 291 353 309 562 526 585 13 12 8 17 9 19 22 19 147 212 235 285 372 382 350 365 72 62 53 55 81 70 100 190 157 131 184 256 312 314 342 444 123 98 142 153 203 217 261 357	753 679 787 1,048 1,274 1,285 1,491 1,660 1,451 507 407 447 674 903 873 981 1,106 950 242 269 326 372 360 383 506 547 488 4 3 14 2 11 29 4 7 13 619 646 587 710 771 1,033 998 1,159 1,044 387 360 291 353 309 562 526 585 512 13 12 8 17 9 19 22 19 22 147 212 235 285 372 382 350 365 405 72 62 53 55 81 70 100 190 105 157 131 184 256 312 314 342 444	753 679 787 1,048 1,274 1,285 1,491 1,660 1,451 1,366 507 407 447 674 903 873 981 1,106 950 909 242 269 326 372 360 383 506 547 488 449 4 3 14 2 11 29 4 7 13 8 619 646 587 710 771 1,033 998 1,159 1,044 1,065 387 360 291 353 309 562 526 585 512 613 13 12 8 17 9 19 22 19 22 33 147 212 235 285 372 382 350 365 405 308 72 62 53 55 81 70 100 190 105 111	753 679 787 1,048 1,274 1,285 1,491 1,660 1,451 1,366 971 507 407 447 674 903 873 981 1,106 950 909 645 242 269 326 372 360 383 506 547 488 449 320 4 3 14 2 11 29 4 7 13 8 6 619 646 587 710 771 1,033 998 1,159 1,044 1,065 954 387 360 291 353 309 562 526 585 512 613 536 13 12 8 17 9 19 22 19 22 33 39 147 212 235 285 372 382 350 365 405 308 304 72 62	753 679 787 1,048 1,274 1,285 1,491 1,660 1,451 1,366 971 - 507 407 447 674 903 873 981 1,106 950 909 645 242 269 326 372 360 383 506 547 488 449 320 4 3 14 2 11 29 4 7 13 8 6 619 646 587 710 771 1,033 998 1,159 1,044 1,065 954 - 387 360 291 353 309 562 526 585 512 613 536 13 12 8 17 9 19 22 19 22 33 39 147 212 235 285 372 382 350 365 405 308 304

Live Release Rate = Live Release / (Live Release + Total Euthanized)

The September Live Release Rate does not include 41 animals that died or were lost in care or 88 animals that were dead on arrival.

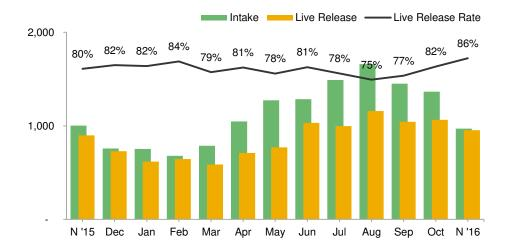
BFAS Save Rate

81% 83% 78% 76% 76% 77% 78% 74% 74% 80% 83% 78%

Best Friends Animal Society Save Rate = (Intake - Non-Live Outcomes) / (Intake - Owner Intended Euthanasia)

Month End Animal Count
Placed in Foster Care
Spay/Neuter Surgeries

1,538	1,443	1,458	1,537	1,728	1,665	1,827	1,323	1,375	1,269	1,191	n/a
97	73	106	261	348	313	437	451	466	262	195	3,009
397	348	377	377	466	641	615	996	786	637	555	6,195



Animal Care & Control Team of Philadelphia 2016 Shelter Statistics - Small Animals & Wildlife

	Jan	Feb	Mar	Apr	May	Jun	Jul	Aug	Sept	Oct	Nov	Dec	Total
Intake	53	70	78	603	172	137	152	186	136	134	93	-	1,814
Stray or Wildlife	31	35	52	88	132	117	132	132	118	103	66		1,006
Surrendered by Owner	22	35	26	515	38	18	20	53	18	31	27		803
Transferred In	-	-	-	-	2	2	-	1	-	-	-		5
Live Release	49	74	68	133	546	92	107	157	75	87	71	-	1,459
Adopted	4	3	1	1	4	3	8	12	3	5	3		47
Returned to Owner	-	-	1	-	-	-	-	1	-	-	-		2
Transferred to Rescue	36	56	53	123	525	74	35	87	43	57	47		1,136
Released	9	15	13	9	17	15	64	57	29	25	21		274
Non-Live Outcomes	4	7	11	25	59	48	12	26	11	26	12	-	241
Shelter Euthanasia	2	7	6	18	31	23	10	22	11	23	8		161
Owner Intended Euthanasia	1	-	-	1	1	-	-	-	-	-	-		3
Died	-	-	3	2	4	2	2	2	-	3	2		20
Missing	1	-	2	4	23	23	-	2	-	-	2		57
RVS Required Euthanasia*	18	17	21	32	82	93	43	88	43	37	23		497

Pennsylvania law requires ACCT Philly to euthanize "rabies vector species" (RVS) which include raccoons, skunks, foxes, bats, coyotes, groundhogs, and other species designated by the Pennsylvania Game Commission.

Live Release Rate	94%	91%	92%	88%	94%	80%	91%	88%	87%	79%	90%	90%	

Live Release Rate = Live Release / (Live Release + Shelter and Owner Intended Euthanized)

The September Live Release Rate does not include 4 animals that died or were lost in care, 24 animals that were dead on arrival, or 23 animals considered rabies vector species that must be euthanized.

BFAS Save Rate	94%	90%	86%	96%	66%	65%	72%	86%	92%	81%	87%	87%	

Best Friends Animal Society Save Rate = (Intake - Non-Live Outcomes) / (Intake - Owner Intended Euthanasia)

Month End Animal Count	12	1	-	440	7	4	5	11	8	17	6	n/a
Placed in Foster Care	-	-	-	-	4	-	-	-	-	-	-	4
Spay/Neuter Surgeries	-	-	-	-	-	-	-	-	-	-	-	-

