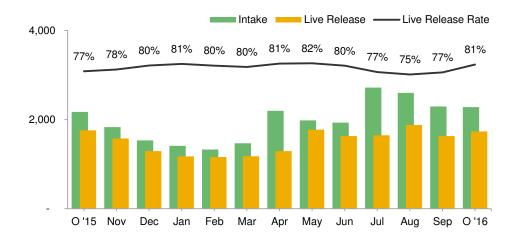
Animal Care & Control Team of Philadelphia 2016 Shelter Statistics - All Animals

	Jan	Feb	Mar	Apr	May	Jun	Jul	Aug	Sept	Oct	Nov	Dec	Total
Intake	1,428	1,344	1,488	2,236	2,063	2,026	2,763	2,599	2,294	2,282	-	-	20,195
Stray	858	739	826	1,086	1,363	1,322	1,659	1,657	1,456	1,436			12,275
Surrendered by Owner	562	597	641	1,141	680	670	1,096	930	812	837			7,765
Transferred In	8	8	21	9	20	34	8	12	26	9			155
Live Release	1,173	1,161	1,177	1,292	1,772	1,631	1,648	1,878	1,630	1,733	-	-	15,095
Adopted	564	505	466	502	446	746	731	782	670	798			6,210
Returned to Owner	90	66	97	125	93	93	116	113	105	134			1,032
Transferred to Rescue	438	513	548	601	1,135	707	637	736	735	665			6,715
Released	81	77	66	64	98	85	164	247	134	136			1,152
Non-Live Outcomes	294	307	333	395	526	507	613	681	584	470	-	-	5,141
Shelter Euthanasia	229	228	265	262	359	361	499	560	454	372			3,546
Owner Intended Euthanasia	42	57	37	33	40	41	45	54	46	37			432
Died	18	10	17	42	57	65	54	56	71	50			440
Missing	22	29	33	86	129	110	15	11	13	11			459
Live Release Rate	81%	80%	80%	81%	82%	80%	75%	75%	77%	81%			79%

The September Live Release Rate does not include 84 animals that died or were lost in care, 195 animals that were dead on arrival, or 43 animals that were rabies vector species.

Month End Animal Count
Placed in Foster Care
Spay/Neuter Surgeries

1,772	1,650	1,628	2,169	1,935	1,823	2,026	1,512	1,574	1,472		n/a
132	96	123	280	367	329	461	465	553	463		3,285
537	514	545	547	590	797	766	1,173	933	793		7,195



Animal Care & Control Team of Philadelphia 2016 Shelter Statistics - Dogs

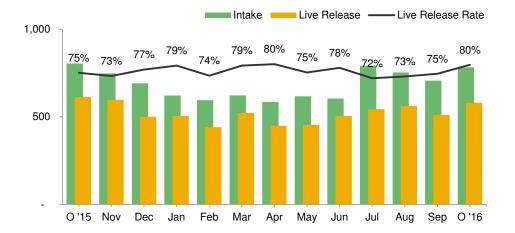
	Jan	Feb	Mar	Apr	May	Jun	Jul	Aug	Sept	Oct	Nov	Dec	Total
Intake	622	595	623	585	617	604	792	753	707	782	-	-	6,680
Stray	320	297	327	324	328	332	419	419	388	424			3,578
Surrendered by Owner	298	293	289	254	282	269	369	330	306	357			3,047
Transferred In	4	5	7	7	7	3	4	4	13	1			55
Live Release	505	441	522	449	455	506	543	562	511	581	-	-	5,075
Adopted	173	142	174	148	133	181	197	185	155	180			1,668
Returned to Owner	77	54	88	108	84	74	94	93	83	101			856
Transferred to Rescue	255	245	260	193	238	251	252	284	273	300			2,551
Released	n/a	n/a	n/a	n/a	n/a								
Non-Live Outcomes	133	169	138	114	155	145	216	211	175	156	-	-	1,612
Shelter Euthanasia	104	123	117	91	125	121	185	181	148	129			1,324
Owner Intended Euthanasia	28	36	20	21	24	22	23	29	26	19			248
Died	1	5	1	-	1	2	5	1	-	3			19
Missing	-	5	-	2	5	-	3	-	1	5			21
Live Release Rate	79%	74%	79%	80%	75%	78%	72%	73%	75%	80%			76%

Live Release Rate = Live Release / (Live Release + Total Euthanized)

The September Live Release Rate does not include 3 animal that died or was lost in care or 51 animals that were dead on arrival.

BFAS Save Rate 82% 76% 80% 84% 78% 79% 75% 75% 78% 82% 79% Best Friends Animal Society Save Rate = (Intake - Non-Live Outcomes) / (Intake - Owner Intended Euthanasia)

Month End Animal Count	222	206	170	192	200	154	194	178	191	186		n/a
Placed in Foster Care	35	23	17	19	15	16	24	16	28	33		226
Spay/Neuter Surgeries	140	166	168	170	124	156	151	177	147	156		1,555



Animal Care & Control Team of Philadelphia 2016 Shelter Statistics - Cats

	Jan	Feb	Mar	Apr	May	Jun	Jul	Aug	Sept	Oct	Nov	Dec	Total
Intake	753	679	787	1,048	1,274	1,285	1,491	1,660	1,451	1,366	-	-	11,794
Stray	507	407	447	674	903	873	981	1,106	950	909			7,757
Surrendered by Owner	242	269	326	372	360	383	506	547	488	449			3,942
Transferred In	4	3	14	2	11	29	4	7	13	8			95
Live Release	619	646	587	710	771	1,033	998	1,159	1,044	1,065	-	-	8,632
Adopted	387	360	291	353	309	562	526	585	512	613			4,498
Returned to Owner	13	12	8	17	9	19	22	19	22	33			174
Transferred to Rescue	147	212	235	285	372	382	350	365	405	308			3,061
Released	72	62	53	55	81	70	100	190	105	111			899
Non-Live Outcomes	157	131	184	256	312	314	342	444	398	288	-	-	2,826
Shelter Euthanasia	123	98	142	153	203	217	261	357	295	220			2,069
Owner Intended Euthanasia	13	21	17	11	15	19	22	25	20	18			181
Died	17	5	13	40	52	61	47	53	71	44			403
Missing	4	7	12	52	42	17	12	9	12	6			173
Live Release Rate	82%	84%	79%	81%	78%	81%	78%	75%	77%	82%			79%

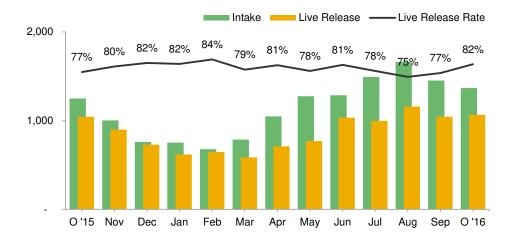
The September Live Release Rate does not include 44 animals that died or were lost in care or 91 animals that were dead on arrival.

BFAS Save Rate 81% 83% 78% 76% 76% 77% 78% 74% 80% 77%

Best Friends Animal Society Save Rate = (Intake - Non-Live Outcomes) / (Intake - Owner Intended Euthanasia)

Month End Animal Count
Placed in Foster Care
Spay/Neuter Surgeries

1,538	1,443	1,458	1,537	1,728	1,665	1,827	1,323	1,375	1,269		n/a
97	73	106	261	348	313	437	465	525	430		3,055
397	348	377	377	466	641	615	996	786	637		5,640



Animal Care & Control Team of Philadelphia 2016 Shelter Statistics - Small Animals & Wildlife

	Jan	Feb	Mar	Apr	May	Jun	Jul	Aug	Sept	Oct	Nov	Dec	Total
Intake	53	70	78	603	172	137	152	186	136	134	-	-	1,721
Stray or Wildlife	31	35	52	88	132	117	132	132	118	103			940
Surrendered by Owner	22	35	26	515	38	18	20	53	18	31			776
Transferred In	-	-	-	-	2	2	-	1	-	-			5
Live Release	49	74	68	133	546	92	107	157	75	87			1 200
	-			133			-				-	-	1,388
Adopted	4	3	1	1	4	3	8	12	3	5			44
Returned to Owner	-	-	1	-	-	-	-	1	-				2
Transferred to Rescue	36	56	53	123	525	74	35	87	43	57			1,089
Released	9	15	13	9	17	15	64	57	29	25			253
Non-Live Outcomes	4	7	11	25	59	48	12	26	11	26	_		703
	-			-		-		-		-	-	-	
Shelter Euthanasia	2	7	6	18	31	23	10	22	11	23			153
Owner Intended Euthanasia	1	-	-	1	1	-	-	-	-				3
Died	-	-	3	2	4	2	2	2	-	3			18
Missing	1	-	2	4	23	23	-	2	-	-			55
RVS Required Euthanasia*	18	17	21	32	82	93	43	88	43	37			474

Pennsylvania law requires ACCT Philly to euthanize "rabies vector species" (RVS) which include raccoons, skunks, foxes, bats, coyotes, groundhogs, and other species designated by the Pennsylvania Game Commission.

Live Release Rate	94%	91%	92%	88%	94%	80%	91%	88%	87%	79%		90%

Live Release Rate = Live Release / (Live Release + Shelter and Owner Intended Euthanized)

The September Live Release Rate does not include 0 animals that died or were lost in care, 32 animals that were dead on arrival, or 43 animals considered rabies vector species that must be euthanized.

BFAS Save Rate	94%	90%	86%	96%	66%	65%	72%	86%	92%	81%	59%
Post Erianda Animal Casistu	Save Be	to (Int	aka Na	n Livo C	Jutaama	a) / (Into	ko Ow	nor Intor	dod Eut	honooio	

Month End Animal Count	12	1	-	440	7	4	5	11	8	17		n/a
Placed in Foster Care	-	-	-	-	4	-	-	-	-	-		4
Spay/Neuter Surgeries	-	-	-	-	-	-	-	-	-	-		-

