## Animal Care & Control Team of Philadelphia 2015 Shelter Statistics - All Animals

	Jan	Feb	Mar	Apr	May	Jun	Jul	Aug	Sept	Oct	Nov	Dec	Total
Intake	1,651	1,487	1,740	2,145	2,303	2,475	2,923	2,623	2,330	2,209	1,850	-	23,736
Stray	957	879	1,050	1,404	1,537	1,623	2,001	1,786	1,578	1,427	1,043		15,285
Surrendered by Owner	690	601	677	730	752	845	894	832	743	767	796		8,327
Transferred In	4	7	13	11	14	7	28	5	9	15	11		124
Live Release	1,285	1,195	1,372	1,462	1,514	1,450	1,862	1,880	1,626	1,760	1,575	-	16,981
Adopted	560	579	662	593	507	509	718	820	747	838	807		7,340
Returned to Owner	141	101	101	105	136	99	116	84	95	106	89		1,138
Transferred to Rescue	547	491	514	666	756	721	860	829	665	684	569		7,302
Released	72	24	95	98	115	121	168	147	119	132	110		1,201
Non-Live Outcomes	354	307	353	459	546	743	824	830	737	678	510	-	6,341
Shelter Euthanasia	299	277	284	398	431	601	662	683	560	481	403		5,079
Owner Intended Euthanasia	33	12	18	15	10	18	32	19	54	78	57		346
Died	13	11	38	35	90	83	109	90	94	91	40		694
Missing	9	7	13	11	15	41	21	38	29	28	10		222
Live Release Rate	79%	81%	82%	78%	77%	70%	73%	73%	73%	76%	77%		76%

Live Release Rate = Live Release / (Live Release + Total Euthanized)

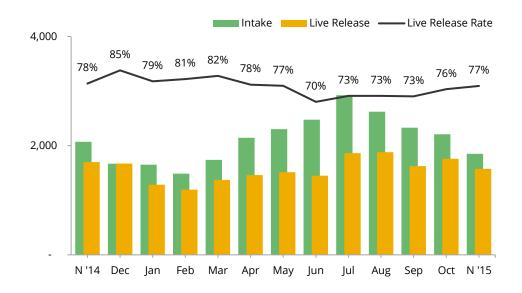
The November Live Release Rate does not include 50 animals that died or were lost in care, or 139 animals that were dead on arrival.

BFAS Save Rate 80% 80% 81% 79% 77% 70% 73% 69% 70% 72% 75% 74%

Best Friends Animal Society Save Rate = (Intake - Non-Live Outcomes) / (Intake - Owner Intended Euthanasia)

Month End Animal Count
Placed in Foster Care
Spay/Neuter Surgeries

1,488	1,473	1,491	1,709	1,958	2,243	2,481	2,395	2,367	2,137	1,902	n/a
151	111	149	295	368	421	536	425	340	317	195	3,308
597	610	632	650	669	740	838	809	684	799	737	7,765



## Animal Care & Control Team of Philadelphia 2015 Shelter Statistics - Dogs

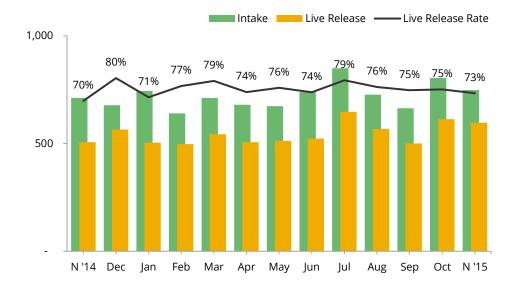
	Jan	Feb	Mar	Apr	May	Jun	Jul	Aug	Sept	Oct	Nov	Dec	Total
Intake	744	640	711	680	673	739	849	727	664	804	748	-	7,979
Stray	405	333	364	395	374	379	465	383	328	452	366		4,244
Surrendered by Owner	338	302	339	281	290	356	383	342	327	346	377		3,681
Transferred In	1	5	8	4	9	4	1	2	9	6	5		54
Live Release	504	497	543	506	512	523	647	568	500	613	597	-	6,010
Adopted	124	167	194	184	161	163	251	207	168	220	265		2,104
Returned to Owner	92	78	82	95	111	84	100	67	78	95	72		954
Transferred to Rescue	288	252	267	227	240	276	296	294	254	298	260		2,952
Released	n/a	n/a	n/a		n/a								
Non-Live Outcomes	203	153	148	181	169	191	176	183	176	206	224	-	2,010
Shelter Euthanasia	182	145	137	169	155	171	157	165	141	163	186		1,771
Owner Intended Euthanasia	19	6	7	10	8	15	11	12	28	40	31		187
Died	2	1	3	1	4	4	5	4	6	3	6		39
Missing	-	1	1	1	2	1	3	2	1	-	1		13
Live Release Rate	71%	77%	79%	74%	76%	74%	79%	76%	75%	75%	73%		75%

Live Release Rate = Live Release / (Live Release + Total Euthanized)

The November Live Release Rate does not include 7 animals that died or were lost in care, or 44 animals that were dead on arrival.

BFAS Save Rate	75%	77%	80%	74%	76%	76%	80%	76%	77%	78%	73%	77%
Rost Eriands Animal Society	, Sava Pa	to - (Int	ako - No	n-Live (	Jutcome	sc) / (Int:	- Ow	mar Inte	nded Fi	ıthanaci	ia)	

Month End Animal Count	277	267	287	276	270	295	322	298	285	269	196	n/a
Placed in Foster Care	47	25	49	19	26	40	51	41	50	40	28	416
Spay/Neuter Surgeries	162	157	193	176	150	152	187	137	124	176	204	1,818



## Animal Care & Control Team of Philadelphia 2015 Shelter Statistics - Cats

	Jan	Feb	Mar	Apr	May	Jun	Jul	Aug	Sept	Oct	Nov	Dec	Total
Intake	843	774	942	1,339	1,417	1,567	1,861	1,666	1,515	1,249	1,003	-	14,176
Stray	510	504	618	902	978	1,105	1,378	1,199	1,125	848	604		9,771
Surrendered by Owner	330	268	319	430	435	459	479	464	390	392	393		4,359
Transferred In	3	2	5	7	4	3	4	3	-	9	6		46
Live Release	737	642	776	870	862	818	1,079	1,171	1,025	1,044	899	-	9,923
Adopted	434	409	465	407	344	341	459	609	577	618	538		5,201
Returned to Owner	14	23	19	10	25	15	15	15	17	9	15		177
Transferred to Rescue	224	195	210	373	402	353	452	430	348	319	251		3,557
Released	65	15	82	80	91	109	153	117	83	98	95		988
Non-Live Outcomes	127	137	170	237	305	491	586	550	512	417	259	-	3,791
Shelter Euthanasia	99	119	116	188	208	372	452	423	372	269	192		2,810
Owner Intended Euthanasia	13	5	11	5	2	3	21	7	25	36	26		154
Died	10	9	31	34	82	76	98	84	87	84	33		628
Missing	5	4	12	10	13	40	15	36	28	28	8		199
Live Release Rate	87%	84%	86%	82%	80%	69%	70%	73%	72%	77%	80%		77%

Live Release Rate = Live Release / (Live Release + Total Euthanized)

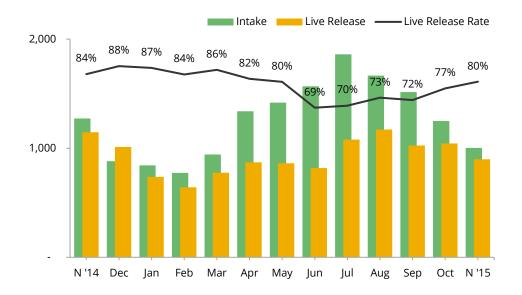
The November Live Release Rate does not include 41 animals that died or were lost in care, or 87 animals that were dead on arrival.

BFAS Save Rate 86% 83% 83% 83% 79% 69% 69% 67% 67% 69% 76% 74%

Best Friends Animal Society Save Rate = (Intake - Non-Live Outcomes) / (Intake - Owner Intended Euthanasia)

Month End Animal Count
Placed in Foster Care
Spay/Neuter Surgeries

1,207	1,202	1,201	1,431	1,685	1,946	2,142	2,088	2,071	1,858	1,703	n/a
104	85	100	276	342	381	484	383	290	277	166	2,888
435	453	439	474	519	588	651	672	560	623	533	5,947



## Animal Care & Control Team of Philadelphia 2015 Shelter Statistics - Small Animals & Wildlife

Jan	Feb	Mar	Apr	May	Jun	Jul	Aug	Sept	Oct	Nov	Dec	Total
64	73	87	126	213	169	213	230	151	156	99	-	1,581
42	42	68	107	185	139	158	204	125	127	73		1,270
22	31	19	19	27	30	32	26	26	29	26		287
-	-	-	-	1	-	23	-	-	-	-		24
44	56	53	86	140	109	136	141	101	103	79	-	1,048
2	3	3	2	2	5	8	4	2	-	4		35
-	-	-	-	-	-	1	2	-	2	2		7
35	44	37	66	114	92	112	105	63	67	58		793
7	9	13	18	24	12	15	30	36	34	15		213
24	17	35	41	72	61	62	97	49	55	27	-	540
18	13	31	41	68	58	53	95	47	49	25		498
1	1	-	-	-	-	-	-	1	2	-		5
1	1	4	-	4	3	6	2	1	4	1		27
4	2	-	-	-	-	3	-	-	-	1		10
70%	80%	63%	68%	67%	65%	72%	60%	68%	67%	76%		68%
	64 42 22 - 44 2 - 35 7 24 18 1 1	64 73 42 42 22 31	64 73 87 42 42 68 22 31 19  44 56 53 2 3 3  35 44 37 7 9 13  24 17 35 18 13 31 1 1 - 1 1 4 4 2 -	64 73 87 126 42 42 68 107 22 31 19 19  44 56 53 86 2 3 3 2  35 44 37 66 7 9 13 18  24 17 35 41 18 13 31 41 1 1 1 1 1 4 - 4 2	64     73     87     126     213       42     42     68     107     185       22     31     19     19     27       -     -     -     1       44     56     53     86     140       2     3     3     2     2       -     -     -     -     -       35     44     37     66     114       7     9     13     18     24       24     17     35     41     72       18     13     31     41     68       1     1     -     -     -       1     1     4     -     4       4     2     -     -     -	64       73       87       126       213       169         42       42       68       107       185       139         22       31       19       19       27       30         -       -       -       -       1       -         44       56       53       86       140       109         2       3       3       2       2       5         -       -       -       -       -       -         35       44       37       66       114       92         7       9       13       18       24       12            24       17       35       41       72       61         18       13       31       41       68       58         1       1       -       -       -       -         1       1       4       -       4       3         4       2       -       -       -       -	64         73         87         126         213         169         213           42         42         68         107         185         139         158           22         31         19         19         27         30         32           -         -         -         -         1         -         23           44         56         53         86         140         109         136           2         3         3         2         2         5         8           -         -         -         -         -         1         1         1         92         112         12         15           24         17         35         41         72         61         62         18         13         31         41         68         58         53           1         1         -	64       73       87       126       213       169       213       230         42       42       68       107       185       139       158       204         22       31       19       19       27       30       32       26         -       -       -       -       1       -       23       -         44       56       53       86       140       109       136       141         2       3       3       2       2       5       8       4         -       -       -       -       -       1       2         35       44       37       66       114       92       112       105         7       9       13       18       24       12       15       30         24       17       35       41       72       61       62       97         18       13       31       41       68       58       53       95         1       1       -       -       -       -       -       -         1       1       4       -       4       3	64         73         87         126         213         169         213         230         151           42         42         68         107         185         139         158         204         125           22         31         19         19         27         30         32         26         26           -         -         -         -         1         -         23         -         -           44         56         53         86         140         109         136         141         101           2         3         3         2         2         5         8         4         2           -         -         -         -         -         1         2         -           35         44         37         66         114         92         112         105         63           7         9         13         18         24         12         15         30         36           24         17         35         41         72         61         62         97         49           18         13         31	64         73         87         126         213         169         213         230         151         156           42         42         68         107         185         139         158         204         125         127           22         31         19         19         27         30         32         26         26         29           -         -         -         -         1         -         23         -         -         -           44         56         53         86         140         109         136         141         101         103           2         3         3         2         2         5         8         4         2         -           -         -         -         -         -         1         2         -         2           35         44         37         66         114         92         112         105         63         67           7         9         13         18         24         12         15         30         36         34           24         17         35         41 <td< td=""><td>64       73       87       126       213       169       213       230       151       156       99         42       42       68       107       185       139       158       204       125       127       73         22       31       19       19       27       30       32       26       26       29       26         -       -       -       -       1       -       23       -       -       -       -         44       56       53       86       140       109       136       141       101       103       79         2       3       3       2       2       5       8       4       2       -       4         -       -       -       -       -       1       2       -       2       2         35       44       37       66       114       92       112       105       63       67       58         7       9       13       18       24       12       15       30       36       34       15         24       17       35       41       72</td><td>64       73       87       126       213       169       213       230       151       156       99       -         42       42       68       107       185       139       158       204       125       127       73         22       31       19       19       27       30       32       26       26       29       26         -       -       -       -       1       -       23       -       -       -       -         44       56       53       86       140       109       136       141       101       103       79       -         2       3       3       2       2       5       8       4       2       -       4         -       -       -       -       -       1       2       -       2       2         35       44       37       66       114       92       112       105       63       67       58         7       9       13       18       24       12       15       30       36       34       15              24       17&lt;</td></td<>	64       73       87       126       213       169       213       230       151       156       99         42       42       68       107       185       139       158       204       125       127       73         22       31       19       19       27       30       32       26       26       29       26         -       -       -       -       1       -       23       -       -       -       -         44       56       53       86       140       109       136       141       101       103       79         2       3       3       2       2       5       8       4       2       -       4         -       -       -       -       -       1       2       -       2       2         35       44       37       66       114       92       112       105       63       67       58         7       9       13       18       24       12       15       30       36       34       15         24       17       35       41       72	64       73       87       126       213       169       213       230       151       156       99       -         42       42       68       107       185       139       158       204       125       127       73         22       31       19       19       27       30       32       26       26       29       26         -       -       -       -       1       -       23       -       -       -       -         44       56       53       86       140       109       136       141       101       103       79       -         2       3       3       2       2       5       8       4       2       -       4         -       -       -       -       -       1       2       -       2       2         35       44       37       66       114       92       112       105       63       67       58         7       9       13       18       24       12       15       30       36       34       15              24       17<

Live Release Rate = Live Release / (Live Release + Total Euthanized)

The November Live Release Rate does not include 2 animals that died or was lost in care, or 8 animals that were dead on arrival.

BFAS Save Rate	63%	78%	60%	67%	66%	64%	71%	58%	68%	66%	73%	66%
Bast Friends Animal Society	, Save Pa	to - (Int	ako - Nc	n-Live (	Jutcome	sc) / (Int:	aka - Ow	mar Inte	andad Fi	ithanac	iء۱	

best Friends Affilial Society Save Rate – (intake - Nori-Live Outcomes) / (intake - Owner intended Eutrianasia)

Month End Animal Count	4	4	3	2	3	2	17	9	11	10	3	n/a
Placed in Foster Care	-	1	-	-	-	-	1	1	-	-	1	4
Spay/Neuter Surgeries	-	-	-	-	-	-	-	-	-	-	-	-

