Animal Care & Control Team of Philadelphia 2015 Shelter Statistics - All Animals

	Jan	Feb	Mar	Apr	May	Jun	Jul	Aug	Sept	Oct	Nov	Dec	Total
Intake	1,651	1,487	1,740	2,145	2,303	2,475	2,923	2,623	2,330	2,209	-	-	21,886
Stray	957	879	1,050	1,404	1,537	1,623	2,001	1,786	1,578	1,427			14,242
Surrendered by Owner	690	601	677	730	752	845	894	832	743	767			7,531
Transferred In	4	7	13	11	14	7	28	5	9	15			113
Live Release	1,285	1,195	1,372	1,462	1,514	1,450	1,862	1,880	1,626	1,760	-	-	15,406
Adopted	560	579	662	593	507	509	718	820	747	838			6,533
Returned to Owner	141	101	101	105	136	99	116	84	95	106			1,049
Transferred to Rescue	547	491	514	666	756	721	860	829	665	684			6,733
Released	72	24	95	98	115	121	168	147	119	132			1,091
N 11 0 1													
Non-Live Outcomes	354	307	353	459	546	743	824	830	737	678	-	-	5,831
Shelter Euthanasia	299	277	284	398	431	601	662	683	560	481			4,676
Owner Intended Euthanasia	33	12	18	15	10	18	32	19	54	78			289
Died	13	11	38	35	90	83	109	90	94	91			654
Missing	9	7	13	11	15	41	21	38	29	28			212
Live Deleges Date	7001	0451	0251	7001	7701	7001	7261	7261	7261	7601			7601
Live Release Rate	79%	81%	82%	78%	77%	70%	73%	73%	73%	76%			76%

Live Release Rate = Live Release / (Live Release + Total Euthanized)

The October Live Release Rate does not include 119 animals that died or were lost in care, or 182 animals that were dead on arrival.

BFAS Save Rate 80% 80% 81% 79% 77% 70% 73% 69% 70% 72% 74%

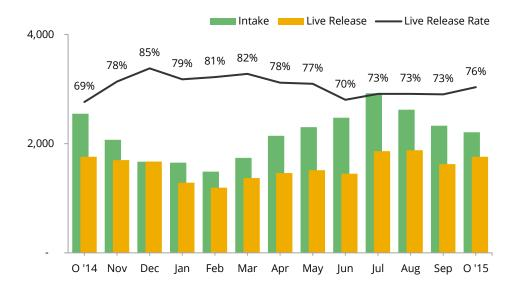
Best Friends Animal Society Save Rate = (Intake - Non-Live Outcomes) / (Intake - Owner Intended Euthanasia)

Month End Animal Count 1,4

Placed in Foster Care

Spay/Neuter Surgeries

1,488	1,473	1,491	1,709	1,958	2,243	2,481	2,395	2,367	2,137	n/a
151	111	149	295	368	421	536	425	340	317	3,113
597	610	632	650	669	740	838	809	684	799	7,028



Animal Care & Control Team of Philadelphia 2015 Shelter Statistics - Dogs

	Jan	Feb	Mar	Apr	May	Jun	Jul	Aug	Sept	Oct	Nov	Dec	Total
Intake	744	640	711	680	673	739	849	727	664	804	-	-	7,231
Stray	405	333	364	395	374	379	465	383	328	452			3,878
Surrendered by Owner	338	302	339	281	290	356	383	342	327	346			3,304
Transferred In	1	5	8	4	9	4	1	2	9	6			49
Live Release	504	497	543	506	512	523	647	568	500	613	-	-	5,413
Adopted	124	167	194	184	161	163	251	207	168	220			1,839
Returned to Owner	92	78	82	95	111	84	100	67	78	95			882
Transferred to Rescue	288	252	267	227	240	276	296	294	254	298			2,692
Released	n/a	n/a			n/a								
Non-Live Outcomes	203	153	148	181	169	191	176	183	176	206	-	-	1,786
Shelter Euthanasia	182	145	137	169	155	171	157	165	141	163			1,585
Owner Intended Euthanasia	19	6	7	10	8	15	11	12	28	40			156
Died	2	1	3	1	4	4	5	4	6	3			33
Missing	-	1	1	1	2	1	3	2	1	-			12
Live Release Rate	71%	77%	79%	74%	76%	74%	79%	76%	75%	75%			76%

Live Release Rate = Live Release / (Live Release + Total Euthanized)

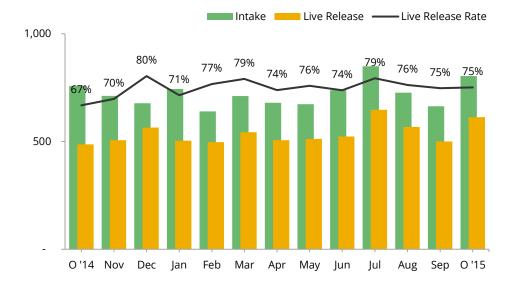
The October Live Release Rate does not include 3 animals that died or were lost in care, or 57 animals that were dead on arrival.

BFAS Save Rate 75% 77% 80% 74% 76% 76% 80% 76% 77% 78% 77%

Best Friends Animal Society Save Rate = (Intake - Non-Live Outcomes) / (Intake - Owner Intended Euthanasia)

Month End Animal Count
Placed in Foster Care
Spay/Neuter Surgeries

277	267	287	276	270	295	322	298	285	269	n/a
47	25	49	19	26	40	51	41	50	40	388
162	157	193	176	150	152	187	137	124	176	1,614



Animal Care & Control Team of Philadelphia 2015 Shelter Statistics - Cats

•	Feb	Mar	Apr	May	Jun	Jul	Aug	Sept	Oct	Nov	Dec	Total
843	774	942	1,339	1,417	1,567	1,861	1,666	1,515	1,249	-	-	13,173
510	504	618	902	978	1,105	1,378	1,199	1,125	848			9,167
330	268	319	430	435	459	479	464	390	392			3,966
3	2	5	7	4	3	4	3	-	9			40
707	5.10	776	070	0.50	010	4 070	4 474	1 005	4 0 4 4			0.004
/3/	642	//6	870	862	818	1,079	1,171	1,025	1,044	-	-	9,024
434	409	465	407	344	341	459	609	577	618			4,663
14	23	19	10	25	15	15	15	17	9			162
224	195	210	373	402	353	452	430	348	319			3,306
65	15	82	80	91	109	153	117	83	98			893
407	407	470	007	225	404	506		5 40	445			0.500
127	137	170	237	305	491	586	550	512	417	-	-	3,532
99	119	116	188	208	372	452	423	372	269			2,618
13	5	11	5	2	3	21	7	25	36			128
10	9	31	34	82	76	98	84	87	84			595
5	4	12	10	13	40	15	36	28	28			191
87%	84%	86%	82%	80%	69%	70%	73%	72%	77%			77%
	510 330 3 737 434 14 224 65 127 99 13 10	510 504 330 268 3 2 737 642 434 409 14 23 224 195 65 15 127 137 99 119 13 5 10 9 5 4	510 504 618 330 268 319 3 2 5 737 642 776 434 409 465 14 23 19 224 195 210 65 15 82 127 137 170 99 119 116 13 5 11 10 9 31 5 4 12	510 504 618 902 330 268 319 430 3 2 5 7 737 642 776 870 434 409 465 407 14 23 19 10 224 195 210 373 65 15 82 80 127 137 170 237 99 119 116 188 13 5 11 5 10 9 31 34 5 4 12 10	510 504 618 902 978 330 268 319 430 435 3 2 5 7 4 737 642 776 870 862 434 409 465 407 344 14 23 19 10 25 224 195 210 373 402 65 15 82 80 91 127 137 170 237 305 99 119 116 188 208 13 5 11 5 2 10 9 31 34 82 5 4 12 10 13	510 504 618 902 978 1,105 330 268 319 430 435 459 3 2 5 7 4 3 737 642 776 870 862 818 434 409 465 407 344 341 14 23 19 10 25 15 224 195 210 373 402 353 65 15 82 80 91 109 127 137 170 237 305 491 99 119 116 188 208 372 13 5 11 5 2 3 10 9 31 34 82 76 5 4 12 10 13 40	510 504 618 902 978 1,105 1,378 330 268 319 430 435 459 479 3 2 5 7 4 3 4 737 642 776 870 862 818 1,079 434 409 465 407 344 341 459 14 23 19 10 25 15 15 224 195 210 373 402 353 452 65 15 82 80 91 109 153 127 137 170 237 305 491 586 99 119 116 188 208 372 452 13 5 11 5 2 3 21 10 9 31 34 82 76 98 5 4 12 10	510 504 618 902 978 1,105 1,378 1,199 330 268 319 430 435 459 479 464 3 2 5 7 4 3 4 3 737 642 776 870 862 818 1,079 1,171 434 409 465 407 344 341 459 609 14 23 19 10 25 15 15 15 224 195 210 373 402 353 452 430 65 15 82 80 91 109 153 117 127 137 170 237 305 491 586 550 99 119 116 188 208 372 452 423 13 5 11 5 2 3 21 7 <td< td=""><td>510 504 618 902 978 1,105 1,378 1,199 1,125 330 268 319 430 435 459 479 464 390 3 2 5 7 4 3 4 3 - 737 642 776 870 862 818 1,079 1,171 1,025 434 409 465 407 344 341 459 609 577 14 23 19 10 25 15 15 15 17 224 195 210 373 402 353 452 430 348 65 15 82 80 91 109 153 117 83 127 137 170 237 305 491 586 550 512 99 119 116 188 208 372 452 423 372</td><td>510 504 618 902 978 1,105 1,378 1,199 1,125 848 330 268 319 430 435 459 479 464 390 392 3 2 5 7 4 3 4 3 - 9 737 642 776 870 862 818 1,079 1,171 1,025 1,044 434 409 465 407 344 341 459 609 577 618 14 23 19 10 25 15 15 15 17 9 224 195 210 373 402 353 452 430 348 319 65 15 82 80 91 109 153 117 83 98 127 137 170 237 305 491 586 550 512 417 <</td><td>510 504 618 902 978 1,105 1,378 1,199 1,125 848 330 268 319 430 435 459 479 464 390 392 3 2 5 7 4 3 4 3 - 9 737 642 776 870 862 818 1,079 1,171 1,025 1,044 - 434 409 465 407 344 341 459 609 577 618 14 23 19 10 25 15 15 17 9 224 195 210 373 402 353 452 430 348 319 65 15 82 80 91 109 153 117 83 98 127 137 170 237 305 491 586 550 512 417 -<td>510 504 618 902 978 1,105 1,378 1,199 1,125 848 330 268 319 430 435 459 479 464 390 392 3 2 5 7 4 3 4 3 - 9 737 642 776 870 862 818 1,079 1,171 1,025 1,044 - - 434 409 465 407 344 341 459 609 577 618 14 23 19 10 25 15 15 15 17 9 224 195 210 373 402 353 452 430 348 319 65 15 82 80 91 109 153 117 83 98 127 137 170 237 305 491 586 550 512</td></td></td<>	510 504 618 902 978 1,105 1,378 1,199 1,125 330 268 319 430 435 459 479 464 390 3 2 5 7 4 3 4 3 - 737 642 776 870 862 818 1,079 1,171 1,025 434 409 465 407 344 341 459 609 577 14 23 19 10 25 15 15 15 17 224 195 210 373 402 353 452 430 348 65 15 82 80 91 109 153 117 83 127 137 170 237 305 491 586 550 512 99 119 116 188 208 372 452 423 372	510 504 618 902 978 1,105 1,378 1,199 1,125 848 330 268 319 430 435 459 479 464 390 392 3 2 5 7 4 3 4 3 - 9 737 642 776 870 862 818 1,079 1,171 1,025 1,044 434 409 465 407 344 341 459 609 577 618 14 23 19 10 25 15 15 15 17 9 224 195 210 373 402 353 452 430 348 319 65 15 82 80 91 109 153 117 83 98 127 137 170 237 305 491 586 550 512 417 <	510 504 618 902 978 1,105 1,378 1,199 1,125 848 330 268 319 430 435 459 479 464 390 392 3 2 5 7 4 3 4 3 - 9 737 642 776 870 862 818 1,079 1,171 1,025 1,044 - 434 409 465 407 344 341 459 609 577 618 14 23 19 10 25 15 15 17 9 224 195 210 373 402 353 452 430 348 319 65 15 82 80 91 109 153 117 83 98 127 137 170 237 305 491 586 550 512 417 - <td>510 504 618 902 978 1,105 1,378 1,199 1,125 848 330 268 319 430 435 459 479 464 390 392 3 2 5 7 4 3 4 3 - 9 737 642 776 870 862 818 1,079 1,171 1,025 1,044 - - 434 409 465 407 344 341 459 609 577 618 14 23 19 10 25 15 15 15 17 9 224 195 210 373 402 353 452 430 348 319 65 15 82 80 91 109 153 117 83 98 127 137 170 237 305 491 586 550 512</td>	510 504 618 902 978 1,105 1,378 1,199 1,125 848 330 268 319 430 435 459 479 464 390 392 3 2 5 7 4 3 4 3 - 9 737 642 776 870 862 818 1,079 1,171 1,025 1,044 - - 434 409 465 407 344 341 459 609 577 618 14 23 19 10 25 15 15 15 17 9 224 195 210 373 402 353 452 430 348 319 65 15 82 80 91 109 153 117 83 98 127 137 170 237 305 491 586 550 512

Live Release Rate = Live Release / (Live Release + Total Euthanized)

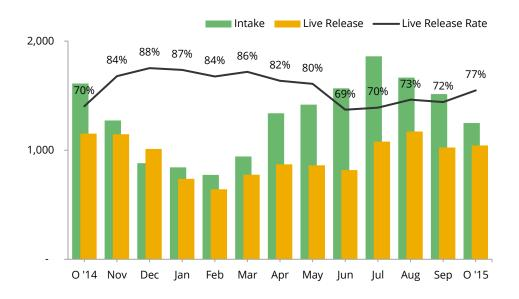
The October Live Release Rate does not include 112 animals that died or were lost in care, or 94 animals that were dead on arrival.

BFAS Save Rate 86% 83% 83% 83% 79% 69% 69% 67% 69% 69% 74%

Best Friends Animal Society Save Rate = (Intake - Non-Live Outcomes) / (Intake - Owner Intended Euthanasia)

Month End Animal Count
Placed in Foster Care
Spay/Neuter Surgeries

1,207	1,202	1,201	1,431	1,685	1,946	2,142	2,088	2,071	1,858	n/a
104	85	100	276	342	381	484	383	290	277	2,722
435	453	439	474	519	588	651	672	560	623	5,414



Animal Care & Control Team of Philadelphia 2015 Shelter Statistics - Small Animals & Wildlife

	Jan	Feb	Mar	Apr	May	Jun	Jul	Aug	Sept	Oct	Nov	Dec	Total
Intake	64	73	87	126	213	169	213	230	151	156	-	-	1,482
Stray or Wildlife	42	42	68	107	185	139	158	204	125	127			1,197
Surrendered by Owner	22	31	19	19	27	30	32	26	26	29			261
Transferred In	-	-	-	-	1	-	23	-	-	-			24
Live Release	44	56	53	86	140	109	136	141	101	103	-	-	969
Adopted	2	3	3	2	2	5	8	4	2	-			31
Returned to Owner	-	-	-	-	-	-	1	2	-	2			5
Transferred to Rescue	35	44	37	66	114	92	112	105	63	67			735
Released	7	9	13	18	24	12	15	30	36	34			198
Non-Live Outcomes	24	17	35	41	72	61	62	97	49	55	-	-	513
Shelter Euthanasia	18	13	31	41	68	58	53	95	47	49			473
Owner Intended Euthanasia	1	1	-	-	-	-	-	-	1	2			5
Died	1	1	4	-	4	3	6	2	1	4			26
Missing	4	2	-	-	-	-	3	-	-	-			9
Live Release Rate	70%	80%	63%	68%	67%	65%	72%	60%	68%	67%			67%
Live Release Rate = Live Rel	ease / (L	ive Rele	ease + To	tal Euth	nanized)								

The October Live Release Rate does not include 4 animals that died or was lost in care, or 31 animals that were dead on arrival.

BFAS Save Rate	63%	78%	60%	67%	66%	64%	71%	58%	68%	66%		66%	
Rest Friends Animal Society	, Sava Pa	to - (Int	ako - Ni	n-Live (Jutcome	sc) / (Int:	aka - Ow	inar Inte	andad Fi	ıthanac	iء۱		

Month End Animal Count	4	4	3	2	3	2	17	9	11	10		n/a
Placed in Foster Care	-	1	-	-	-	-	1	1	-	-		3
Spay/Neuter Surgeries	-	-	-	-	-	-	-	-	-	-		-

