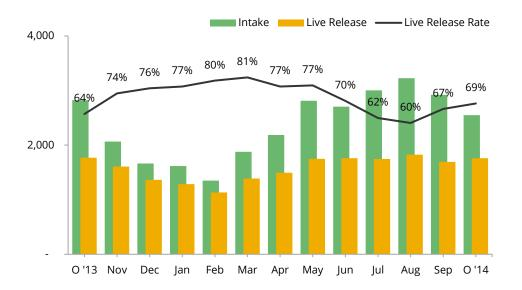
## Animal Care & Control Team of Philadelphia 2014 Shelter Statistics - All Animals

	Jan	Feb	Mar	Apr	May	Jun	Jul	Aug	Sept	Oct	Nov	Dec	Total
Intake	1,618	1,349	1,879	2,187	2,814	2,704	3,003	3,225	2,922	2,549	-	-	24,250
Stray	937	753	1,197	1,443	1,918	1,882	1,998	2,256	1,935	1,647			15,966
Surrendered by Owner	672	591	674	744	889	814	983	962	981	893			8,203
Transferred In	9	5	8	-	7	8	22	7	6	9			81
Live Release	1,286	1,132	1,387	1,495	1,750	1,760	1,745	1,825	1,692	1,762	-	-	15,834
Adopted	601	514	544	527	513	629	659	922	726	860			6,495
Returned to Owner	64	64	93	83	112	96	98	91	77	88			866
Transferred to Rescue	549	496	676	792	989	901	759	529	635	589			6,915
Released	72	58	74	93	136	134	229	283	254	225			1,558
Total Euthanized	388	291	325	450	513	746	1,052	1,209	848	788	-	-	6,610
Owner Intended Euthanasia	33	49	52	49	69	87	92	90	71	75			667
All Other Euthanasia	355	242	273	401	444	659	960	1,119	777	713			5,943
Died	21	14	24	71	44	121	75	156	102	121			749
Missing	1	5	6	5	17	30	41	24	32	33			194
Live Delegas Date	770/	000/	010/	770/	770/	700/	620/	600/	670/	600/			710/
Live Release Rate	77%		81%	77%	77%	70%	62%	60%	67%	69%			71%
Live Release Rate = Live Rel	ease / (I												
Adjusted Live Release Rate	78%	82%	84%	79%	80%	73%	65%	62%	69%	71%			73%

Adjusted Live Release Rate = Live Release / (Live Release + (Total Euthanized - Owner Intended Euthanasia))

The October Live Release Rate does not include 154 animals that died or were lost in care, or 170 animals that were dead on arrival.

Month End Animal Count	1,019	922	1,057	1,223	1,714	1,762	1,855	1,869	2,120	1,962		
Placed in Foster Care	146	130	233	366	476	406	359	467	452	413		
Spay/Neuter Surgeries	634	585	658	709	672	973	974	1,058	885	1,019		



n/a

3,448

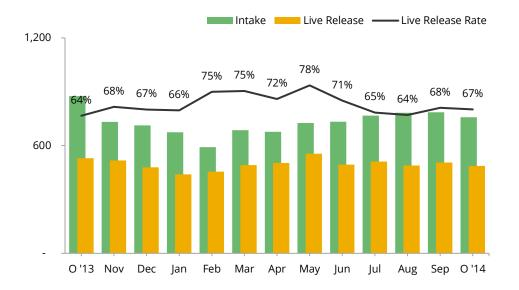
8,167

## Animal Care & Control Team of Philadelphia 2014 Shelter Statistics - Dogs

591 301 288 2 455 123 55 277 n/a	686 397 286 3 492 126 75 291	677 337 340 - 503 116 68 319	726 379 344 3 555 80 96 379	733 382 345 6 494 102 80	767 393 372 2 511 133 71	783 391 391 1 489 147	786 408 374 4 506 126	758 405 346 7 487 161	-	-	7,181 3,737 3,412 32 4,932 1,236
288 2 455 123 55 277	286 3 492 126 75 291	340 - 503 116 68	344 3 555 80 96	345 6 494 102	372 2 511 133	391 1 489 147	374 4 506 126	346 7 487 161	-	-	3,412 32 4,932
2 455 123 55 277	3 492 126 75 291	503 116 68	3 555 80 96	6 494 102	511 133	1 489 147	506 126	7 487 161	-	-	32 4,932
455 123 55 277	492 126 75 291	503 116 68	555 80 96	494 102	511 133	489 147	506	487 161	-	-	4,932
123 55 277	126 75 291	116 68	80 96	102	133	147	126	161	-	-	•
123 55 277	126 75 291	116 68	80 96	102	133	147	126	161			,
55 277	75 291	68	96				-	-			1,230
	-	319	379			75	66	69			705
n/a			3,3	312	307	267	314	257			2,991
	n/a	n/a	n/a	n/a	n/a	n/a	n/a	n/a	n/a	n/a	n/a
152	161	199	157	203	271	273	2/13	2/12	. 1	_	2,124
-			-			-	-				347
125	131	175	126	153	228	224	210	201			1,777
5	1	4	-	5	9	8	2	4			39
-	3	1	-	-	4	2	-	3			13
75%	75%	72%	78%	71%	65%	64%	68%	67%			70%
ve Rele	ase + To	tal Euth	anized)								
78%	79%	74%	81%	76%	69%	69%	71%	71%			74%
	5 - 75% ve Rele 78% ease /	27 30 125 131 5 1 - 3 75% 75% ve Release + To 78% 79% ease / (Live Rel	27 30 24 125 131 175 5 1 4 - 3 1  75% 75% 72% Ve Release + Total Euth 78% 79% 74% ease / (Live Release + (	27 30 24 31 125 131 175 126  5 1 4 3 1 -  75% 75% 72% 78%  Ve Release + Total Euthanized) 78% 79% 74% 81%  ease / (Live Release + (Total Euthanized)	27 30 24 31 50 125 131 175 126 153  5 1 4 - 5 - 3 1  75% 75% 72% 78% 71%  Ve Release + Total Euthanized) 78% 79% 74% 81% 76%  ease / (Live Release + (Total Euthanized)	27 30 24 31 50 43 125 131 175 126 153 228  5 1 4 - 5 9 - 3 1 4  75% 75% 72% 78% 71% 65%  Ve Release + Total Euthanized) 78% 79% 74% 81% 76% 69%	27       30       24       31       50       43       49         125       131       175       126       153       228       224         5       1       4       -       5       9       8         -       3       1       -       -       4       2         75%       75%       72%       78%       71%       65%       64%         ye Release + Total Euthanized)         78%       79%       74%       81%       76%       69%       69%         ease / (Live Release + (Total Euthanized - Owner Intended)	27 30 24 31 50 43 49 33 125 131 175 126 153 228 224 210 5 1 4 4 - 5 9 8 2 - 3 1 - 4 2 - 5 75% 75% 72% 78% 71% 65% 64% 68% We Release + Total Euthanized) 78% 79% 74% 81% 76% 69% 69% 71%	27         30         24         31         50         43         49         33         41           125         131         175         126         153         228         224         210         201           5         1         4         -         5         9         8         2         4           -         3         1         -         -         4         2         -         3           75%         75%         72%         78%         71%         65%         64%         68%         67%           Ve Release + Total Euthanized)         78%         79%         74%         81%         76%         69%         69%         71%         71%           ease / (Live Release + (Total Euthanized - Owner Intended Euthanasia)         4         4         7	27       30       24       31       50       43       49       33       41         125       131       175       126       153       228       224       210       201         5       1       4       -       5       9       8       2       4         -       3       1       -       -       4       2       -       3         75%       75%       72%       78%       71%       65%       64%       68%       67%         Ve Release + Total Euthanized)         78%       79%       74%       81%       76%       69%       69%       71%       71%         ease / (Live Release + (Total Euthanized - Owner Intended Euthanasia))	27 30 24 31 50 43 49 33 41  125 131 175 126 153 228 224 210 201  5 1 4 - 5 9 8 2 4  - 3 1 4 2 - 3  75% 75% 72% 78% 71% 65% 64% 68% 67%  Ve Release + Total Euthanized)  78% 79% 74% 81% 76% 69% 69% 71% 71%  ease / (Live Release + (Total Euthanized - Owner Intended Euthanasia))

The October Live Release Rate does not include 7 animals that died or were lost in care, or 55 animals that were dead on arrival.

Month End Animal Count Placed in Foster Care Spay/Neuter Surgeries 



n/a

1,615

## Animal Care & Control Team of Philadelphia 2014 Shelter Statistics - Cats

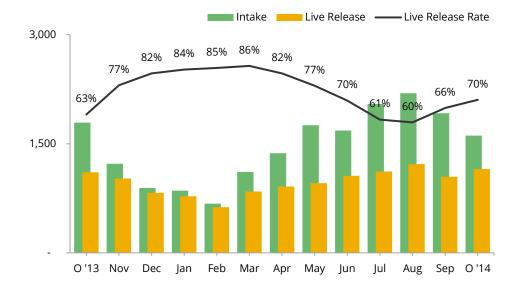
	Jan	Feb	Mar	Apr	May	Jun	Jul	Aug	Sept	Oct	Nov	Dec	Total
Intake	855	677	1,112	1,370	1,755	1,682	2,048	2,195	1,919	1,611	-	-	15,224
Stray	556	403	738	993	1,301	1,284	1,466	1,650	1,371	1,090			10,852
Surrendered by Owner	294	271	369	377	450	396	562	539	546	519			4,323
Transferred In	5	3	5	-	4	2	20	6	2	2			49
Live Release	777	628	844	913	958	1,060	1,120	1,220	1,047	1,152	-	-	9,719
Adopted	477	386	403	392	428	519	526	773	595	695			5,194
Returned to Owner	14	9	18	15	15	16	27	14	11	19			158
Transferred to Rescue	223	187	367	430	421	403	357	202	225	247			3,062
Released	63	46	56	76	94	122	210	231	216	191			1,305
Total Euthanized	148	113	141	197	293	459	714	820	529	490	-	-	3,904
Owner Intended Euthanasia	14	22	21	25	38	35	47	41	37	32			312
All Other Euthanasia	134	91	120	172	255	424	667	779	492	458			3,592
Died	20	9	19	66	40	89	60	145	97	115			660
Missing	1	5	2	3	6	25	32	18	30	27			149
Live Release Rate	84%	85%	86%	82%	77%	70%	61%	60%	66%	70%			71%
						70%	61%	60%	00%	70%			7 1 90
Live Release Rate = Live Rel													
Adjusted Live Release Rate	85%	87%	88%	84%	79%	71%	63%	61%	68%	72%			73%

Adjusted Live Release Rate = Live Release / (Live Release + (Total Euthanized - Owner Intended Euthanasia))

The October Live Release Rate does not include 142 animals that died or were lost in care, or 85 animals that were dead on arrival.

Month End Animal Count
Placed in Foster Care
Spay/Neuter Surgeries

782	700	804	994	1,451	1,502	1,626	1,621	1,839	1,665		n/a
111	99	208	351	449	384	334	448	410	363		3,157
464	401	487	546	523	832	826	909	722	835		6,545



## Animal Care & Control Team of Philadelphia 2014 Shelter Statistics - Small Animals & Wildlife

89	81	81	4.40									
27		01	140	333	289	188	247	217	180	-	-	1,845
37	49	62	113	238	216	139	215	156	152			1,377
52	32	19	27	95	73	49	32	61	28			468
-	-	-	-	-	-	-	-	-	-			-
69	49	51	79	237	206	114	116	139	123	-	-	1,183
2	5	15	19	5	8	-	2	5	4			65
-	-	-	-	1	-	-	2	-				3
58	32	18	43	189	186	95	60	96	85			862
9	12	18	17	42	12	19	52	38	34			253
17	26	23	54	63	84	67	116	76	56	-	-	582
-	-	1	-	-	2	2	-	1	2			8
17	26	22	54	63	82	65	116	75	54			574
-	-	4	1	4	27	6	3	3	2			50
-	-	1	1	11	5	5	4	2	3			32
000/	CEN/	600/	F00/	700/	74.0/	620/	F.00/	650/	600/			670/
					/1%	63%	50%	65%	69%			67%
ease / (L	ive Rele	ase + To	tal Euth	anized)								
80%	65%	70%	59%	79%	72%	64%	50%	65%	69%			67%
	52 - 69 2 - 58 9 17 - 17 - - 80% asse / (L 80%	52 32	52     32     19       -     -     -       69     49     51       2     5     15       -     -     -       58     32     18       9     12     18       17     26     23       -     -     1       17     26     22       -     -     1       80%     65%     69%       ase / (Live Release + Towns 80%     65%     70%	52       32       19       27         -       -       -       -         69       49       51       79         2       5       15       19         -       -       -       -         58       32       18       43         9       12       18       17         17       26       23       54         -       -       1       -         17       26       22       54         -       -       4       1         -       -       1       1         80%       65%       69%       59%         ase / (Live Release + Total Euth       80%       65%       70%       59%	52       32       19       27       95         -       -       -       -         69       49       51       79       237         2       5       15       19       5         -       -       -       1         58       32       18       43       189         9       12       18       17       42         17       26       23       54       63         -       -       1       -       -         17       26       22       54       63         -       -       4       1       4         -       -       1       1       11         80%       65%       69%       59%       79%         ase / (Live Release + Total Euthanized)       80%       65%       70%       59%       79%	52       32       19       27       95       73         -       -       -       -       -       -         69       49       51       79       237       206         2       5       15       19       5       8         -       -       -       1       -         58       32       18       43       189       186         9       12       18       17       42       12         17       26       23       54       63       84         -       -       1       -       -       2         17       26       22       54       63       82         2       -       4       1       4       27         -       -       1       1       11       5         80%       65%       69%       59%       79%       71%         ase / (Live Release + Total Euthanized)       80%       65%       70%       59%       79%       72%	52       32       19       27       95       73       49         -       -       -       -       -       -       -         69       49       51       79       237       206       114         2       5       15       19       5       8       -         -       -       -       1       -       -       -         58       32       18       43       189       186       95         9       12       18       17       42       12       19         17       26       23       54       63       84       67         -       -       1       -       -       2       2         17       26       22       54       63       82       65         -       -       4       1       4       27       6         -       -       1       1       11       5       5         80%       65%       69%       59%       79%       71%       63%         ase / (Live Release + Total Euthanized)       80%       65%       70%       59%       79%       72% <td>52       32       19       27       95       73       49       32         -       -       -       -       -       -       -         69       49       51       79       237       206       114       116         2       5       15       19       5       8       -       2         -       -       -       1       -       -       2         58       32       18       43       189       186       95       60         9       12       18       17       42       12       19       52         17       26       23       54       63       84       67       116         -       -       1       -       -       2       2       -         17       26       22       54       63       82       65       116         -       -       4       1       4       27       6       3         -       -       1       1       11       5       5       4         80%       65%       69%       59%       79%       71%       63%       &lt;</td> <td>52       32       19       27       95       73       49       32       61         -       -       -       -       -       -       -       -         69       49       51       79       237       206       114       116       139         2       5       15       19       5       8       -       2       5         -       -       -       1       -       -       2       -         58       32       18       43       189       186       95       60       96         9       12       18       17       42       12       19       52       38         17       26       23       54       63       84       67       116       76         -       -       1       -       -       2       2       -       1         17       26       22       54       63       82       65       116       75         -       -       4       1       4       27       6       3       3         -       -       1       1       11       5</td> <td>52       32       19       27       95       73       49       32       61       28         -       -       -       -       -       -       -       -       -         69       49       51       79       237       206       114       116       139       123         2       5       15       19       5       8       -       2       5       4         -       -       -       -       1       -       -       2       -       -         58       32       18       43       189       186       95       60       96       85         9       12       18       17       42       12       19       52       38       34         17       26       23       54       63       84       67       116       76       56         -       -       1       -       -       2       2       -       1       2         17       26       22       54       63       82       65       116       75       54         -       -       4       1       4<!--</td--><td>52       32       19       27       95       73       49       32       61       28         -       -       -       -       -       -       -       -       -         69       49       51       79       237       206       114       116       139       123       -         2       5       15       19       5       8       -       2       5       4         -       -       -       -       1       -       -       2       -         58       32       18       43       189       186       95       60       96       85         9       12       18       17       42       12       19       52       38       34         17       26       23       54       63       84       67       116       76       56       -         -       -       1       -       -       2       2       -       1       2         17       26       22       54       63       82       65       116       75       54         -       -       4       1<!--</td--><td>52       32       19       27       95       73       49       32       61       28         -       -       -       -       -       -       -       -       -         69       49       51       79       237       206       114       116       139       123       -       -         2       5       15       19       5       8       -       2       5       4       -       -       -       -       -       2       5       4       -       -       -       -       2       5       4       -</td></td></td>	52       32       19       27       95       73       49       32         -       -       -       -       -       -       -         69       49       51       79       237       206       114       116         2       5       15       19       5       8       -       2         -       -       -       1       -       -       2         58       32       18       43       189       186       95       60         9       12       18       17       42       12       19       52         17       26       23       54       63       84       67       116         -       -       1       -       -       2       2       -         17       26       22       54       63       82       65       116         -       -       4       1       4       27       6       3         -       -       1       1       11       5       5       4         80%       65%       69%       59%       79%       71%       63%       <	52       32       19       27       95       73       49       32       61         -       -       -       -       -       -       -       -         69       49       51       79       237       206       114       116       139         2       5       15       19       5       8       -       2       5         -       -       -       1       -       -       2       -         58       32       18       43       189       186       95       60       96         9       12       18       17       42       12       19       52       38         17       26       23       54       63       84       67       116       76         -       -       1       -       -       2       2       -       1         17       26       22       54       63       82       65       116       75         -       -       4       1       4       27       6       3       3         -       -       1       1       11       5	52       32       19       27       95       73       49       32       61       28         -       -       -       -       -       -       -       -       -         69       49       51       79       237       206       114       116       139       123         2       5       15       19       5       8       -       2       5       4         -       -       -       -       1       -       -       2       -       -         58       32       18       43       189       186       95       60       96       85         9       12       18       17       42       12       19       52       38       34         17       26       23       54       63       84       67       116       76       56         -       -       1       -       -       2       2       -       1       2         17       26       22       54       63       82       65       116       75       54         -       -       4       1       4 </td <td>52       32       19       27       95       73       49       32       61       28         -       -       -       -       -       -       -       -       -         69       49       51       79       237       206       114       116       139       123       -         2       5       15       19       5       8       -       2       5       4         -       -       -       -       1       -       -       2       -         58       32       18       43       189       186       95       60       96       85         9       12       18       17       42       12       19       52       38       34         17       26       23       54       63       84       67       116       76       56       -         -       -       1       -       -       2       2       -       1       2         17       26       22       54       63       82       65       116       75       54         -       -       4       1<!--</td--><td>52       32       19       27       95       73       49       32       61       28         -       -       -       -       -       -       -       -       -         69       49       51       79       237       206       114       116       139       123       -       -         2       5       15       19       5       8       -       2       5       4       -       -       -       -       -       2       5       4       -       -       -       -       2       5       4       -</td></td>	52       32       19       27       95       73       49       32       61       28         -       -       -       -       -       -       -       -       -         69       49       51       79       237       206       114       116       139       123       -         2       5       15       19       5       8       -       2       5       4         -       -       -       -       1       -       -       2       -         58       32       18       43       189       186       95       60       96       85         9       12       18       17       42       12       19       52       38       34         17       26       23       54       63       84       67       116       76       56       -         -       -       1       -       -       2       2       -       1       2         17       26       22       54       63       82       65       116       75       54         -       -       4       1 </td <td>52       32       19       27       95       73       49       32       61       28         -       -       -       -       -       -       -       -       -         69       49       51       79       237       206       114       116       139       123       -       -         2       5       15       19       5       8       -       2       5       4       -       -       -       -       -       2       5       4       -       -       -       -       2       5       4       -</td>	52       32       19       27       95       73       49       32       61       28         -       -       -       -       -       -       -       -       -         69       49       51       79       237       206       114       116       139       123       -       -         2       5       15       19       5       8       -       2       5       4       -       -       -       -       -       2       5       4       -       -       -       -       2       5       4       -

Adjusted Live Release Rate = Live Release / (Live Release + (Total Euthanized - Owner Intended Euthanasia))

The October Live Release Rate does not include 5 animals that died or were lost in care, or 30 animals that were dead on arrival.

Month End Animal Count	17	23	25	30	49	15	11	19	16	12		n/a
Placed in Foster Care	-	-	6	2	-	-	-	-	-	-		8
Spay/Neuter Surgeries	-	-	5	1	1	-	-	-	-	-		7

