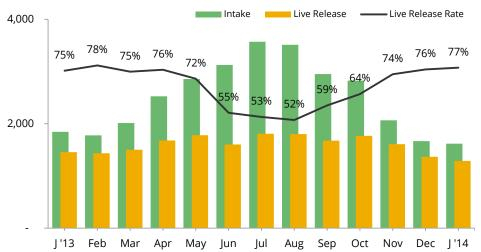
Animal Care & Control Team of Philadelphia 2014 Shelter Statistics - All Animals

	Jan	Feb	Mar	Apr	May	Jun	Jul	Aug	Sept	Oct	Nov	Dec	Total
Intake	1,618	-	-	-	-	-	-	-	-	-	-	-	1,618
Stray	937												937
Surrendered by Owner	672												672
Transferred In	9												9
Live Release	1,286	-	-	-	-	-	-	-	-	-	-	-	1,286
Adopted	601												601
Returned to Owner	64												64
Transferred to Rescue	549												549
Released	72												72
Total Euthanized	388	-	-	-	-	-	-	-	-	-	-	-	388
Owner Intended Euthanasia	33												33
All Other Euthanasia	355												355
Died	21												21
Missing	1												1
Live Release Rate	77%												77%
Live Release Rate = Live Rel The Live Release Rate does													

Month End Animal Count	1,019						n/a
Placed in Foster Care	146						146
Spay/Neuter Surgeries	634						634

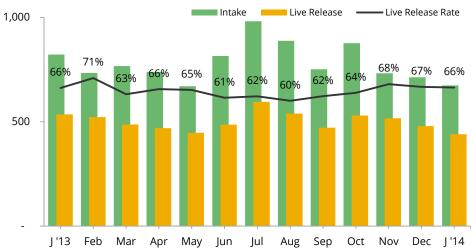


Intake & Live Release - All Animals

Animal Care & Control Team of Philadelphia 2014 Shelter Statistics - Dogs

	Jan	Feb	Mar	Apr	May	Jun	Jul	Aug	Sept	Oct	Nov	Dec	Total
Intake	674	-	-	-	-	-	-	-	-	-	-	-	674
Stray	344												344
Surrendered by Owner	326												326
Transferred In	4												4
Live Release	440	-	-	-	-	-	-	-	-	-	-	-	440
Adopted	122												122
Returned to Owner	50												50
Transferred to Rescue	268												268
Released	n/a	n/a	n/a	n/a	n/a								
Total Euthanized	223	-	-	-	-	-	-	-	-	-	-	-	223
Owner Intended Euthanasia	19												19
All Other Euthanasia	204												204
Died	1												1
Missing	-												-
Live Release Rate	66%												66%
Live Release Rate = Live Rel The Live Release Rate does									-				
Month End Animal Count	220												n/2

Month End Animal Count	220						n/a
Placed in Foster Care	35						35
Spay/Neuter Surgeries	170						170



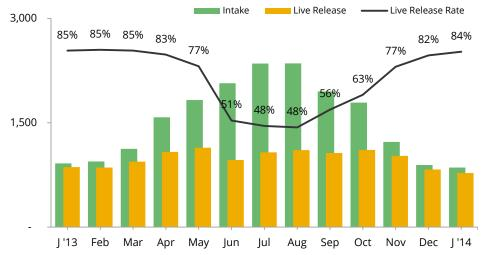
Intake & Live Release - Dogs

Animal Care & Control Team of Philadelphia 2014 Shelter Statistics - Cats

Jan	Feb	Mar	Apr	May	Jun	Jul	Aug	Sept	Oct	Nov	Dec	Total
855	-	-	-	-	-	-	-	-	-	-	-	855
556												556
294												294
5												5
777	-	-	-	-	-	-	-	-	-	-	-	777
477												477
14												14
223												223
63												63
148	-	-	-	-	-	-	-	-	-	-	-	148
14												14
134												134
20												20
1												1
84%												84%
	556 294 5 777 477 14 223 63 148 148 134 134 200 1	 556 294 5 777 - 477 - -<	100 1 556 1 294 1 5 1 777 - 477 - 477 - 14 1 223 - 63 - 14 - 14 - 143 - 144 - 134 - 134 - 134 -	1.1.1 1.1.1 556 1.1 294 1.1 5 1.1 5 1.1 777 - 477 - 477 - 14 1.1 223 - 63 1.1 14 1.1 134 - 134 1.1 20 1.1 1 1.1	100 100 100 556 1 1 1 294 1 1 1 5 1 1 1 777 - - - 477 - - - 477 - - - 477 - - - 14 - 1 - 63 - - - 148 - - - 143 - - - 144 - - - 145 - - - 146 - - - 147 - - - 148 - - - 149 - - - 134 - - - 13 - - - 149 - - - 140 - - - 150 - - - <	100 100 100 556 1 1 1 556 1 1 1 5 1 1 1 5 1 1 1 777 - - - 477 - - - 477 - - - 477 1 1 1 14 1 1 1 20 1 1 1 1 1 1 1	100 100 100 100 100 556 1 1 1 1 5 1 1 1 1 5 1 1 1 1 1 777 - - - - - 477 1 1 1 1 1 14 1 1 1 1 1 223 1 1 1 1 1 1 63 1 1 1 1 1 1 1 148 - - - - - - 1 144 1 <td< td=""><td>100 100 100 100 100 100 556 1 1 1 1 1 1 5 1 1 1 1 1 1 1 5 1 1 1 1 1 1 1 1 777 - - - - - - - - 477 1 <t< td=""><td>100 100 100 100 100 100 100 556 1 1 1 1 1 1 1 294 1 1 1 1 1 1 1 5 1 1 1 1 1 1 1 777 - - - - - - - 477 1 1 1 1 1 1 1 1 14 1</td><td>100 100</td><td>100 100</td><td>100 100</td></t<></td></td<>	100 100 100 100 100 100 556 1 1 1 1 1 1 5 1 1 1 1 1 1 1 5 1 1 1 1 1 1 1 1 777 - - - - - - - - 477 1 <t< td=""><td>100 100 100 100 100 100 100 556 1 1 1 1 1 1 1 294 1 1 1 1 1 1 1 5 1 1 1 1 1 1 1 777 - - - - - - - 477 1 1 1 1 1 1 1 1 14 1</td><td>100 100</td><td>100 100</td><td>100 100</td></t<>	100 100 100 100 100 100 100 556 1 1 1 1 1 1 1 294 1 1 1 1 1 1 1 5 1 1 1 1 1 1 1 777 - - - - - - - 477 1 1 1 1 1 1 1 1 14 1	100 100	100 100	100 100

Month End Animal Count	782						n/a
Placed in Foster Care	111						111
Spay/Neuter Surgeries	464						464

Intake & Live Release - Cats

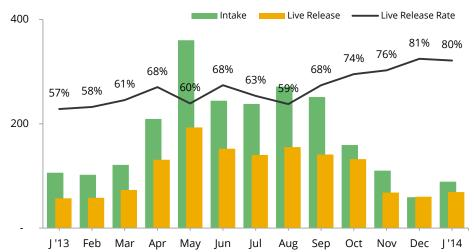


Animal Care & Control Team of Philadelphia 2014 Shelter Statistics - Small Animals & Wildlife

	Jan	Feb	Mar	Apr	May	Jun	Jul	Aug	Sept	Oct	Nov	Dec	Total
Intake	89	-	-	-	-	-	-	-	-	-	-	-	89
Stray or Wildlife	37												37
Surrendered by Owner	52												52
Transferred In	-												_
Live Release	69	-	-	-	-	-	-	-	-	-	-	-	69
Adopted	2												2
Returned to Owner	-												-
Transferred to Rescue	58												58
Released	9												9
Total Euthanized	17	-	-	-	-	-	-	-	-	-	-	-	17
Owner Intended Euthanasia	-												-
All Other Euthanasia	17												17
Died	-												-
Missing	-												-
Live Release Rate	80%												80%
Live Release Rate = Live Rel The Live Release Rate does									0				
Month End Animal Count	17												n/a
Placed in Foster Care	-												-

Spay/Neuter Surgeries

-



Intake & Live Release - Small Animals & Wildlife

-