All Animals	Jan	Feb	Mar	Apr	May	Jun	Jul	Aug	Sept	Oct	Nov	Dec	YTD
Intake	1,844	1,778	2,013	2,525	2,856								11,016
Stray	1,050	1,063	1,134	1,662	2,061								6,970
Owner Surrendered	705	633	792	787	698								3,615
Returned Adoption	73	67	69	62	67								338
Transferred In	16	15	18	14	30								93
	1												
Live Release	1,455	1,434	1,500	1,680	1,781								7,850
Adopted	508	433	400	359	409								2,109
Returned to Owner	86	77	81	86	85								415
Transferred to Rescue	861	924	1,019	1,235	1,287								5,326
Euthanized	175	407	502	526	709								2 6 2 9
Euthanizeu	475	407	502	536	708								2,628
Died or Lost in Care	49	- 27	- 24	35	77								212
Died	40	20	23	28	47								158
Missing	9	7	1	7	30								54

Dogs	Jan	Feb	Mar	Apr	May	Jun	Jul	Aug	Sept	Oct	Nov	Dec	YTD
Intake	822	734	767	739	670								3,732
Stray	429	370	367	379	390								1,935
Owner Surrendered	353	332	370	335	254								1,644
Returned Adoption	28	28	25	22	21								124
Transferred In	12	4	5	3	5								29
Live Release	535	522	487	469	447								2,460
Adopted	153	137	129	114	109								642
Returned to Owner	78	69	74	68	69								358
Transferred to Rescue	304	316	284	287	269								1,460
Euthanized	274	214	284	246	238								1,256
Died or Lost in Care	4	5	4	4	2								19
Died	3	5	4	4	2								18
Missing	1	-	-	-	-								1

Cats	Jan	Feb	Mar	Apr	May	Jun	Jul	Aug	Sept	Oct	Nov	Dec	YTD
Intake	916	942	1,125	1,577	1,826								6,386
Stray	539	616	670	1,106	1,386								4,317
Owner Surrendered	328	278	398	420	391								1,815
Returned Adoption	45	39	44	40	44								212
Transferred In	4	9	13	11	5								42
Live Release	863	854	940	1,080	1,141								4,878
Adopted	351	294	269	240	288								1,442
Returned to Owner	7	8	7	18	16								56
Transferred to Rescue	505	552	664	822	837								3,380
Euthanized	158	151	172	227	340								1,048
Died or Lost in Care	43	19	15	27	48								152
Died	35	12	14	23	41								125
Missing	8	7	1	4	7								27

Small Animals

& Wildlife	Jan	Feb	Mar	Apr	May	Jun	Jul	Aug	Sept	Oct	Nov	Dec	YTD
Intake	106	102	121	209	360								898
Stray or Wildlife	82	77	97	177	285								718
Owner Surrendered	24	23	24	32	53								156
Returned Adoption	-	-	-	-	2								2
Transferred In	-	2	-	-	20								22
Live Release	57	58	73	131	193								512
Adopted	4	2	2	5	12								25
Returned to Owner	1	-	-	-	-								1
Transferred or Released	52	56	71	126	181								486
Euthanized	43	42	46	63	130								324
Died or Lost in Care	2	3	5	4	27								41
Died	2	3	5	1	4								15
Missing	-	-	-	3	23								26

Live Release Rate	Jan	Feb	Mar	Apr	May	Jun	Jul	Aug	Sept	Oct	Nov	Dec	YTD
Total	75%	78%	75%	76%	72%								75%
Dogs	66%	71%	63%	66%	65%								66%
Cats	85%	85%	85%	83%	77%								82%
Sm. Animals & Wildlife	57%	58%	61%	68%	60%								61%

Live Release Rate = Live Release / (Live Release + Euthanized) * 100%; see asilomaraccords.org for further information.

The Live Release Rate does not include animals that died or were lost in care, or animals that were dead on arrival.

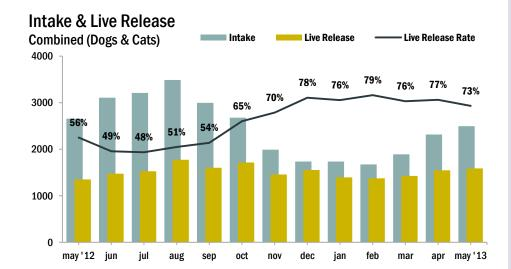
Spay/Neuter

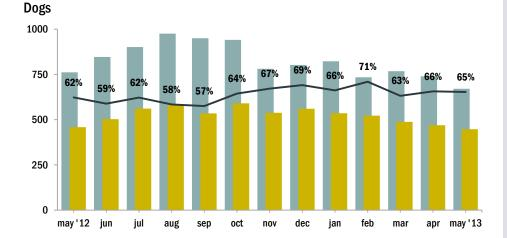
Surgeries	Jan	Feb	Mar	Apr	May	Jun	Jul	Aug	Sept	Oct	Nov	Dec	YTD
Total	582	507	493	564	576								2,722
Dogs	199	172	166	155	144								836
Cats	383	333	327	408	432								1,883
Sm. Animals & Wildlife	-	2	-	1	-								3
Placed in Foster Care	Jan	Feb	Mar	Apr	May	Jun	Jul	Aug	Sept	Oct	Nov	Dec	YTD
Total	152	84	113	292	371								1,012
Dogs	48	27	28	29	36								168
Cats	102	56	84	263	335								840
Sm. Animals & Wildlife	2	1	1	-	-								4

Month End Animal

Count	Jan	Feb	Mar	Apr	May	Jun	Jul	Aug	Sept	Oct	Nov	Dec	YTD
Total	832	742	730	1,005	1,298								n/a
Dogs	219	211	203	223	206								n/a
Cats	600	519	518	762	1,061								n/a
Sm. Animals & Wildlife	13	12	9	20	31								n/a

2013 Animal Care Statistics

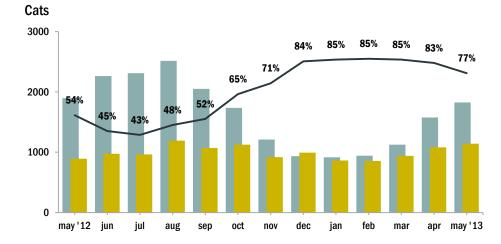




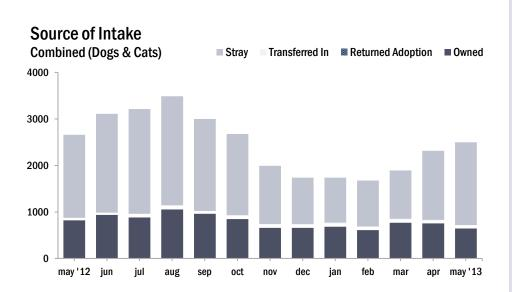
NOTES:

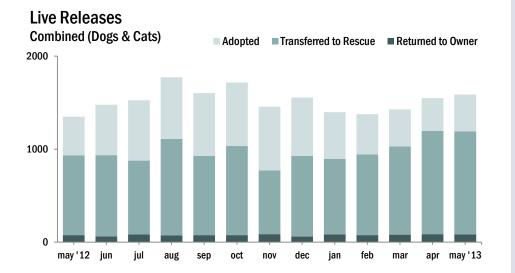
Live Release Rate, as dictated by the Asilomar Accords, the industry standard (see: asilomaraccords.org), is calculated by dividing Total Live Release (adoptions, transfers to partner organizations, and returns to owner) by Total Outcomes (adoptions, outgoing transfers, returns to owner, and euthanasias).

The Live Release Rate does not include animals that died or were lost in care, animals that were dead on arrival, or administrative transfers.



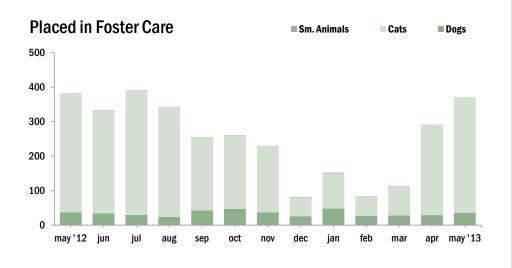
2013 Animal Care Statistics





111 W Hunting Park Ave • Philadelphia PA 19140 • 267-385-3800 • www.acctphilly.org

2013 Animal Care Statistics



The Foster Care Program is one of the many life saving arms of ACCT Philly. The primary reason for foster care is to provide a temporary home for a potentially adoptable animal whose current condition is not manageable in a shelter setting and to alleviate overcrowding. ACCT Philly receives more animals than there is space, and so moving animals into foster homes not only saves them, but also ensures that newly arriving animals have cage space.

