All Animals	Jan	Feb	Mar	Apr	May	Jun	Jul	Aug	Sept	Oct	Nov	Dec	YTD
Intake	1,844	1,778											3,622
Stray	1,050	1,063											2,113
Owner Surrendered	705	633											1,338
Returned Adoption	73	67											140
Transferred In	16	15											31
Live Release	1,455	1,434											2,889
Adopted	508	433											941
Returned to Owner	86	77											163
Transferred to Rescue	861	924											1,785
Euthanized	475	407											882
Died or Lost in Care	49	- 27											76
Died	40	20											60
Missing	9	7											16
Dogs	Jan	Feb	Mar	Apr	May	Jun	Jul	Aug	Sept	Oct	Nov	Dec	YTD
Intake	000												
	822	734											1,556
Stray	429	734 370											1,556 799
Stray	429	370											799
Stray Owner Surrendered	429 353	370 332											799 685
Stray Owner Surrendered Returned Adoption	429 353 28	370 332 28											799 685 56
Stray Owner Surrendered Returned Adoption Transferred In	429 353 28 12	370 332 28 4											799 685 56 16
Stray Owner Surrendered Returned Adoption Transferred In Live Release	429 353 28 12 535	370 332 28 4											799 685 56 16
Stray Owner Surrendered Returned Adoption Transferred In Live Release Adopted	429 353 28 12 535 153	370 332 28 4 522											799 685 56 16 1,057 290
Stray Owner Surrendered Returned Adoption Transferred In Live Release Adopted Returned to Owner	429 353 28 12 535 153 78	370 332 28 4 522 137 69											799 685 56 16 1,057 290 147
Stray Owner Surrendered Returned Adoption Transferred In Live Release Adopted Returned to Owner Transferred to Rescue	429 353 28 12 535 153 78 304 274	370 332 28 4 522 137 69 316 214											799 685 56 16 1,057 290 147 620 488
Stray Owner Surrendered Returned Adoption Transferred In Live Release Adopted Returned to Owner Transferred to Rescue Euthanized	429 353 28 12 535 153 78 304 274	370 332 28 4 522 137 69 316											799 685 56 16 1,057 290 147 620 488

Cats	Jan	Feb	Mar	Apr	May	Jun	Jul	Aug	Sept	Oct	Nov	Dec	YTD
Intake	916	942											1,858
Stray	539	616											1,155
Owner Surrendered	328	278											606
Returned Adoption	45	39											84
Transferred In	4	9											13
Live Release	863	854											1,717
Adopted	351	294											645
Returned to Owner	7	8											15
Transferred to Rescue	505	552											1,057
Euthanized	158	151											309
Died or Lost in Care	43	19											62
Died	35	12											47
Missing	8	7											15
Small Animals & Wildlife	Jan	Feb	Mar	Apr	May	Jun	Jul	Aug	Sept	Oct	Nov	Dec	YTD
Intake	106	102	iviai	Прі	ividy	Juli	Jui	Mug	Берг	OCI	1404	Dec	208
Stray	82	77											159
Owner Surrendered	24	23											47
Returned Adoption	-	-											-
Transferred In	-	2											2
Live Release	57	58											115
Adopted	4	2											6
Returned to Owner	1	-											1
Transferred or Released	52	56											108
Euthanized	43	42											85
Died or Lost in Care	2	3											5
Died	2	3											5
Missing	-												-

Live Release Rate	Jan	Feb	Mar	Apr	May	Jun	Jul	Aug	Sept	Oct	Nov	Dec	YTD
Total	75%	78%											77%
Dogs	66%	71%											68%
Cats	85%	85%											85%
Sm. Animals & Wildlife	57%	58%											58%

Live Release Rate = Live Release / (Live Release + Euthanized) * 100%; see asilomaraccords.org for further information.

The Live Release Rate does not include animals that died or were lost in care, or animals that were dead on arrival.

Spay/Neuter

Surgeries	Jan	Feb	Mar	Apr	May	Jun	Jul	Aug	Sept	Oct	Nov	Dec	YTD
Total	582	507											1,089
Dogs	199	172											371
Cats	383	333											716
Sm. Animals & Wildlife	-	2											2

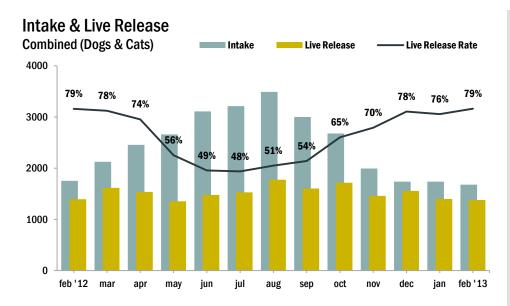
Placed in Foster Care	Jan	Feb	Mar	Apr	May	Jun	Jul	Aug	Sept	Oct	Nov	Dec	YTD
Total	152	84											236
Dogs	48	27											75
Cats	102	56											158
Sm. Animals & Wildlife	2	1											3

Month End Animal

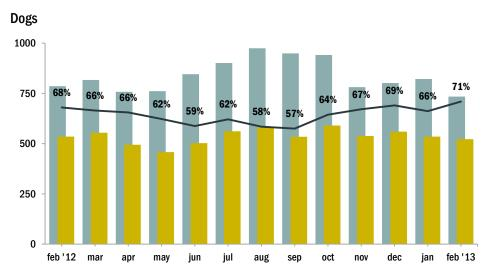
Count	Jan	Feb	Mar	Apr	May	Jun	Jul	Aug	Sept	Oct	Nov	Dec	YTD
Total	832	742											n/a
Dogs	219	211											n/a
Cats	600	519											n/a
Sm. Animals & Wildlife	13	12											n/a

2013 Animal Care Statistics

NOTES:

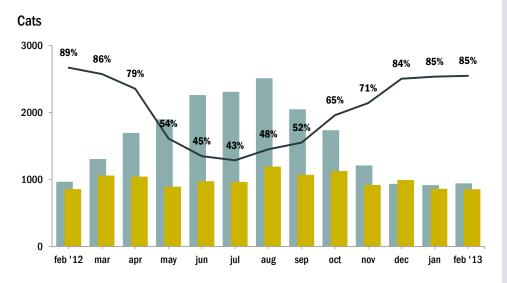


Live Release Rate, as dictated by the Asilomar Accords, the industry standard (see: asilomaraccords.org), is calculated by dividing Total Live Release (adoptions, transfers to partner organizations, and returns to owner) by Total Outcomes (adoptions, outgoing transfers, returns to

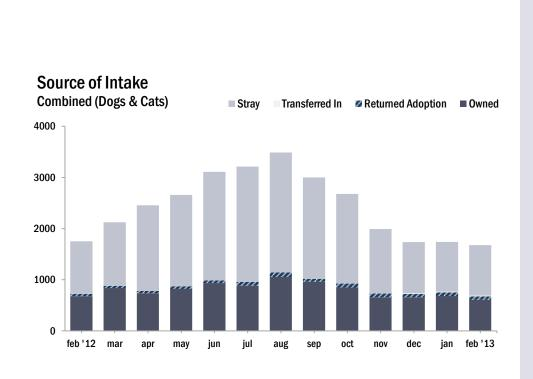


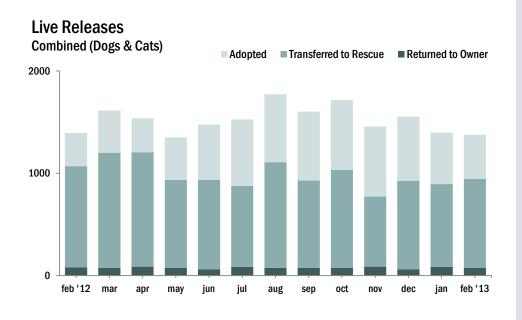
The Live Release Rate does not include animals that died or were lost in care, animals that were dead on arrival, or administrative transfers.

owner, and euthanasias).

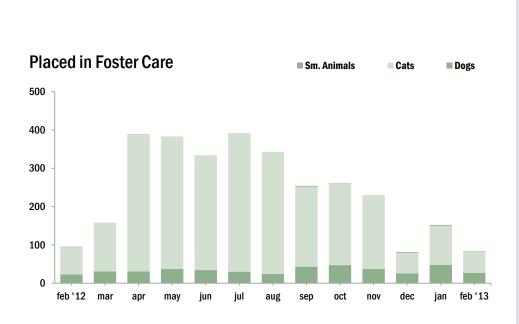


2013 Animal Care Statistics





2013 Animal Care Statistics



The Foster Care Program is one of the many life saving arms of ACCT Philly. The primary reason for foster care is to provide a temporary home for a potentially adoptable animal whose current condition is not manageable in a shelter setting and to alleviate overcrowding. ACCT Philly receives more animals than there is space, and so moving animals into foster homes not only saves them, but also ensures that newly arriving animals have cage space.

