All Animals	Jan	Feb	Mar	Apr	May	Jun	Jul	Aug	Sept	Oct	Nov	Dec	YTD
Intake	1,844												1,844
Stray	1,050												1,050
Owner Surrendered	705												705
Returned Adoption	73												73
Transferred In	16												16
Live Release	1,455												1,455
Adopted	508												508
Returned to Owner	86												86
Transferred to Rescue	861												861
Euthanized	475												475
Died or Lost in Care	- 49												49
Died	40												40
Missing	9												9
Dogs	Jan	Feb	Mar	Apr	May	Jun	Jul	Aug	Sept	Oct	Nov	Dec	YTD
Dogs Intake	Jan   822	Feb	Mar	Apr	May	Jun	Jul	Aug	Sept	Oct	Nov	Dec	YTD 822
-		Feb	Mar	Apr	May	Jun	Jul	Aug	Sept	Oct	Nov	Dec	
Intake	822	Feb	Mar	Apr	May	Jun	Jul	Aug	Sept	Oct	Nov	Dec	822
Intake Stray	822 429	Feb	Mar	Apr	May	Jun	Jul	Aug	Sept	Oct	Nov	Dec	822 429
Intake Stray Owner Surrendered	822 429 353	Feb	Mar	Apr	May	Jun	Jul	Aug	Sept	Oct	Nov	Dec	822 429 353
Intake Stray Owner Surrendered Returned Adoption	822 429 353 28	Feb	Mar	Apr	May	Jun	Jul	Aug	Sept	Oct	Nov	Dec	822 429 353 28
Intake Stray Owner Surrendered Returned Adoption Transferred In	822 429 353 28 12	Feb	Mar	Apr	May	Jun	Jul	Aug	Sept	Oct	Nov	Dec	822 429 353 28 12
Intake Stray Owner Surrendered Returned Adoption Transferred In  Live Release	822 429 353 28 12 535	Feb	Mar	Apr	May	Jun	Jul	Aug	Sept	Oct	Nov	Dec	822 429 353 28 12 535
Intake Stray Owner Surrendered Returned Adoption Transferred In  Live Release Adopted	822 429 353 28 12 535 153	Feb	Mar	Apr	May	Jun	Jul	Aug	Sept	Oct	Nov	Dec	822 429 353 28 12 535 153
Intake Stray Owner Surrendered Returned Adoption Transferred In  Live Release Adopted Returned to Owner	822 429 353 28 12 535 153 78	Feb	Mar	Apr	May	Jun	Jul	Aug	Sept	Oct	Nov	Dec	822 429 353 28 12 535 153 78
Intake Stray Owner Surrendered Returned Adoption Transferred In  Live Release Adopted Returned to Owner Transferred to Rescue	822 429 353 28 12 535 153 78 304 274	Feb	Mar	Apr	May	Jun	Jul	Aug	Sept	Oct	Nov	Dec	822 429 353 28 12 535 153 78 304 274
Intake Stray Owner Surrendered Returned Adoption Transferred In  Live Release Adopted Returned to Owner Transferred to Rescue	822 429 353 28 12 535 153 78 304 274	Feb	Mar	Apr	May	Jun	Jul	Aug	Sept	Oct	Nov	Dec	822 429 353 28 12 535 153 78 304

Jan	Feb	Mar	Apr	May	Jun	Jul	Aug	Sept	Oct	Nov	Dec	YTD
916												916
539												539
328												328
45												45
4												4
863												863
351												351
7												7
505												505
158												158
43												43
35												35
8												8
lan	Feh	Mar	Δnr	May	lun	Inl	Δυσ	Sent	Oct	Nov	Dec	YTD
r	100	iviai	Τιρι	iviay	Juli	Jui	Mug	Зерг	OCI	1401	Dec	106
												82
												24
-												-
-												-
57												57
4												4
1												1
52												52
43												43
2												2
2 2												2
	916 539 328 45 4 863 351 7 505 158 43 35 8 Jan 106 82 24 - - 57 4 1 52	916 539 328 45 4 863 351 7 505 158 43 35 8  Jan Feb 106 82 24 57 4 1 52	916 539 328 45 4 863 351 7 505 158 43 35 8  Jan Feb Mar 106 82 24 57 4 1 52	916 539 328 45 4 863 351 7 505 158 43 35 8  Jan Feb Mar Apr 106 82 24 57 4 1 52	916 539 328 45 4  863 351 7 505  158  43 35 8  Jan Feb Mar Apr May 106 82 24 57 4 1 52	916 539 328 45 4  863 351 7 505  158  43 35 8  Jan Feb Mar Apr May Jun 106 82 24 57 4 1 52	916 539 328 45 4 863 351 7 505  158  43 35 8  Jan Feb Mar Apr May Jun Jul 106 82 24  57 4 1 52	916 539 328 45 4  863 351 7 505  158  43 35 8  Jan Feb Mar Apr May Jun Jul Aug 106 82 24 57 4 1 52	916 539 328 45 4 863 351 7 505 158 43 35 8  Jan Feb Mar Apr May Jun Jul Aug Sept 106 82 24 57 4 1 52	916 539 328 45 4 863 351 7 505  158  43 35 8  Jan Feb Mar Apr May Jun Jul Aug Sept Oct 106 82 24 57 4 1 52	916 539 328 45 4 863 351 7 505 158 43 35 8  Jan Feb Mar Apr May Jun Jul Aug Sept Oct Nov 106 82 24 57 4 1 52	916 539 328 45 4  863 351 7 505  158  43 35 8  Jan Feb Mar Apr May Jun Jul Aug Sept Oct Nov Dec 106 82 24 57 4 1 52

Live Release Rate	Jan	Feb	Mar	Apr	May	Jun	Jul	Aug	Sept	Oct	Nov	Dec	YTD
Total	75%												75%
Dogs	66%												66%
Cats	85%												85%
Sm. Animals & Wildlife	57%												57%

Live Release Rate = Live Release / (Live Release + Euthanized) \* 100%; see asilomaraccords.org for further information.

The Live Release Rate does not include animals that died or were lost in care, or animals that were dead on arrival.

### Spay/Neuter

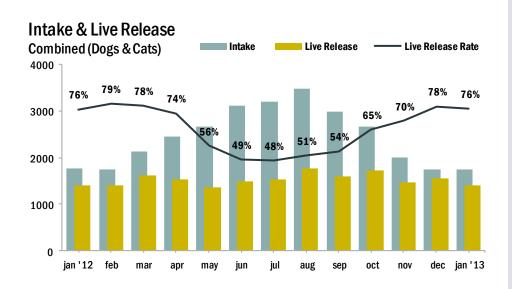
Surgeries	Jan	Feb	Mar	Apr	May	Jun	Jul	Aug	Sept	Oct	Nov	Dec	YTD
Total	582												582
Dogs	199												199
Cats	383												383
Sm. Animals & Wildlife	-												-

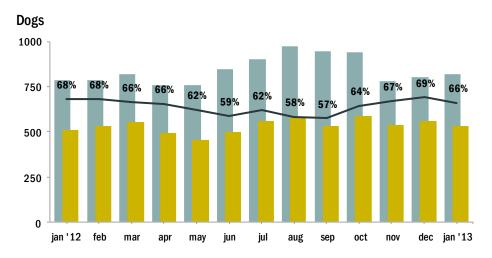
Placed in Foster Care	Jan	Feb	Mar	Apr	May	Jun	Jul	Aug	Sept	Oct	Nov	Dec	YTD
Total	152	-	-	-	-	-	-	-	-	-	-	-	152
Dogs	48												48
Cats	102												102
Sm. Animals & Wildlife	2												2

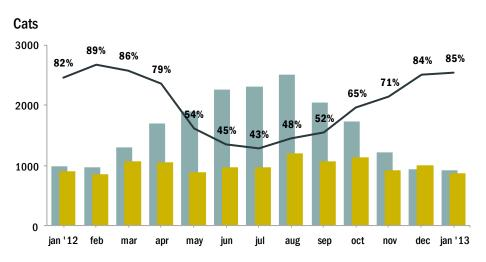
#### Month End Animal

Count	Jan	Feb	Mar	Apr	May	Jun	Jul	Aug	Sept	Oct	Nov	Dec	YTD
Total	832												n/a
Dogs	219												n/a
Cats	600												n/a
Sm. Animals & Wildlife	13												n/a

### 2013 Animal Care Statistics



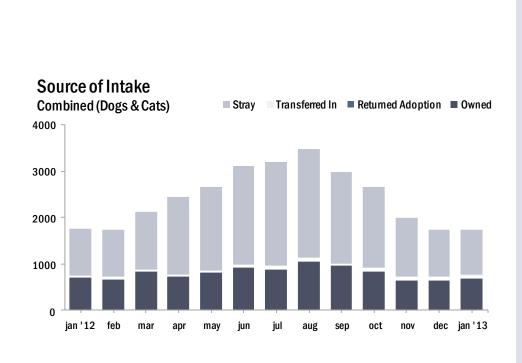


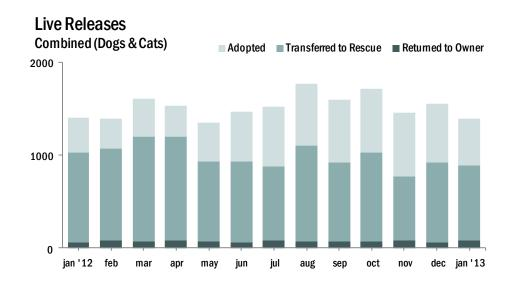


#### **NOTES:**

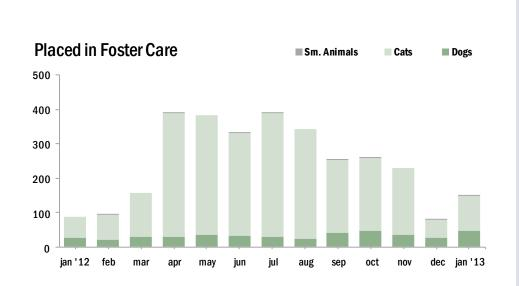
Live Release Rate, as dictated by the Asilomar Accords, the industry standard (see: asilomaraccords.org), is calculated by dividing Total Live Release (adoptions, transfers to partner organizations, and returns to owner) by Total Outcomes (adoptions, outgoing transfers, returns to owner, and euthanasias).

The Live Release Rate does not include animals that died or were lost in care, animals that were dead on arrival, or administrative transfers.





### 2013 Animal Care Statistics



The Foster Care Program is one of the many life saving arms of ACCT Philly. The primary reason for foster care is to provide a temporary home for a potentially adoptable animal whose current condition is not manageable in a shelter setting and to alleviate overcrowding. ACCT Philly receives more animals than there is space, and so moving animals into foster homes not only saves them, but also ensures that newly arriving animals have cage space.

