

# Animal Care Report December 2012

ALL ANIMALS													
	Jan	Feb	Mar	Apr	May	Jun	Jul	Aug	Sept	Oct	Nov	Dec	YTD
Live Release Rate	76%	78%	77%	73%	58%	51%	50%	50%	55%	65%	70%	77%	62%
Intake	1,847	1,860	2,246	2,618	2,921	3,389	3,534	3,839	3,201	2,859	2,115	1,835	32,264
Stray	1,081	1,111	1,327	1,820	2,026	2,384	2,554	2,650	2,155	1,893	1,358	1,070	21,429
Owner Surrendered	719	698	869	750	843	955	901	1,100	986	882	676	683	10,062
Returned Adoption	45	49	43	48	52	50	77	89	59	81	75	67	735
Transferred In	2	2	7	-	-	-	2	-	1	3	6	15	38
Live Release	1,452	1,453	1,681	1,644	1,534	1,667	1,678	1,944	1,783	1,827	1,529	1,639	19,831
Adopted	376	326	421	332	421	546	650	670	676	685	690	636	6,429
Returned to Owner	60	85	76	87	76	62	87	75	79	76	88	60	911
Transferred to Rescue	1,016	1,042	1,184	1,225	1,037	1,059	941	1,199	1,028	1,066	751	943	12,491
Euthanized	469	407	489	601	1,118	1,621	1,704	1,920	1,456	976	666	479	11,906
Died/Lost in Care	34	16	22	37	76	67	104	76	50	68	68	52	670
Died	26	16	19	28	63	60	81	68	42	49	59	31	542
Missing	8	-	3	9	13	7	23	8	8	19	9	21	128
<b>Month End Animal Count</b>	987	972	1,027	1,362	1,556	1,596	1,644	1,545	1,459	1,448	1,300	964	n/a
Fostered	89	95	158	389	383	333	391	343	254	261	230	81	3,007
Spayed/Neutered	486	502	602	457	618	725	863	687	769	802	818	614	7,943

DOGS													
	Jan	Feb	Mar	Apr	May	Jun	Jul	Aug	Sept	Oct	Nov	Dec	YTD
Live Release Rate	68%	68%	66%	66%	62%	59%	62%	58%	57%	64%	67%	69%	64%
Intake	787	786	817	758	761	846	901	975	949	941	781	802	10,104
Stray	414	421	402	382	357	443	493	520	528	520	426	427	5,333
Owner Surrendered	350	339	401	360	381	377	369	418	403	388	317	336	4,439
Returned Adoption	23	25	13	16	23	26	37	37	17	32	34	25	308
Transferred In	-	1	1	-	-	-	2	-	1	1	4	14	24
Live Release	509	535	554	494	458	502	561	580	534	590	538	560	6,415
Adopted	107	112	127	104	133	120	164	161	122	135	144	133	1,562
Returned to Owner	53	75	62	80	60	52	83	61	67	71	70	49	783
Transferred to Rescue	349	348	365	310	265	330	314	358	345	384	324	378	4,070
Euthanized	242	256	278	260	278	352	342	413	395	326	264	251	3,657
Died/Lost in Care	6	5	3	4	4	3	8	7	5	7	3	4	59
Died	4	5	2	2	3	3	8	7	4	4	3	2	47
Missing	2	-	1	2	1	-	-	-	1	3	-	2	12
<b>Month End Animal Count</b>	263	253	235	235	255	248	238	213	229	247	223	210	n/a
Fostered	27	23	31	31	37	34	30	24	43	47	37	26	390
Spayed/Neutered	141	154	160	137	156	128	168	167	182	213	201	144	1,951

Live Release Rate = Live Release / (Live Release + Euthanized) \* 100%; see <u>asilomaraccords.org</u> for further information. The Live Release Rate does not include animals that died or were lost in care, or animals that were dead on arrival.



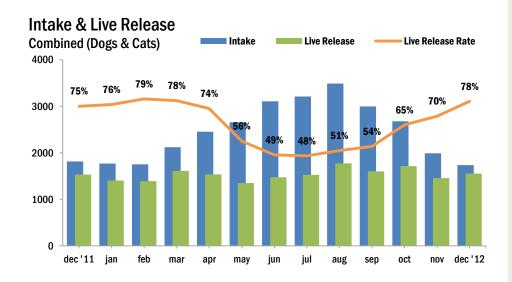
# Animal Care Report December 2012

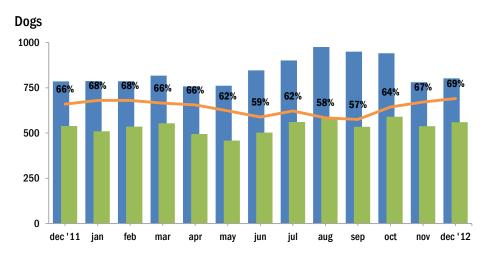
CATS													
	Jan	Feb	Mar	Apr	May	Jun	Jul	Aug	Sept	0ct	Nov	Dec	YTD
Live Release Rate	82%	89%	86%	79%	54%	45%	43%	48%	52%	65%	71%	84%	62%
Intake	985	967	1,306	1,697	1,898	2,263	2,310	2,514	2,050	1,736	1,211	935	19,872
Stray	603	604	835	1,291	1,429	1,681	1,756	1,826	1,450	1,227	827	570	14,099
Owner Surrendered	358	339	438	374	440	558	514	636	558	459	341	322	5,337
<b>Returned Adoption</b>	22	24	30	32	29	24	40	52	42	48	41	42	426
Transferred In	2	-	3	-	-	-	-	-	-	2	2	1	10
Live Release	899	858	1,060	1,043	893	975	965	1,193	1,069	1,126	919	994	11,994
Adopted	267	211	286	227	283	421	484	503	552	548	541	494	4,817
Returned to Owner	7	6	14	7	16	10	2	14	10	5	17	11	119
Transferred to Rescue	625	641	760	809	594	544	479	676	507	573	361	489	7,058
Euthanized	197	105	171	285	769	1,191	1,285	1,273	998	596	368	196	7,434
Died/Lost in Care	28	10	18	24	66	59	91	66	42	49	64	47	564
Died	22	10	16	23	57	53	69	58	35	40	55	28	466
Missing	6	-	2	1	9	6	22	8	7	9	9	19	98
<b>Month End Animal Count</b>	719	714	772	1,116	1,289	1,329	1,298	1,280	1,222	1,188	1,048	745	n/a
Fostered	62	71	127	357	346	298	360	319	209	213	193	53	2,608
Spayed/Neutered	342	343	440	318	461	597	695	520	587	589	617	470	5,979

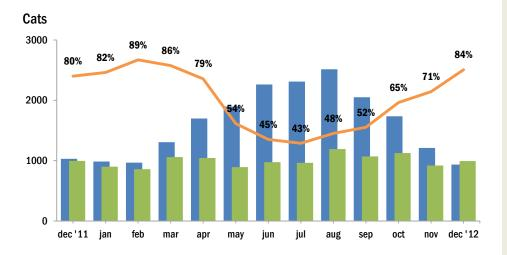
SMALL ANIMALS													
AND WILDLIFE	Jan	Feb	Mar	Apr	May	Jun	Jul	Aug	Sept	Oct	Nov	Dec	YTD
Live Release Rate	60%	57%	63%	66%	72%	71%	66%	42%	74%	67%	68%	73%	64%
Intake	75	107	123	163	262	280	323	350	202	182	123	98	2,288
Stray	64	86	90	147	240	260	305	304	177	146	105	73	1,997
Owner Surrendered	11	20	30	16	22	20	18	46	25	35	18	25	286
<b>Returned Adoption</b>	-	-	-	-	-	-	-	-	-	1	-	-	1
Transferred In	-	1	3	-	-	-	-	-	-	-	-	-	4
Live Release	44	60	67	107	183	190	152	171	180	111	72	85	1,422
Adopted	2	3	8	1	5	5	2	6	2	2	5	9	50
Returned to Owner	-	4	-	-	-	-	2	-	2	-	1	-	9
Transferred to Rescue	42	53	59	106	178	185	148	165	176	109	66	76	1,363
Euthanized	30	46	40	56	71	78	77	234	63	54	34	32	815
Died/Lost in Care	-	1	1	9	6	5	5	3	3	12	1	1	47
Died	-	1	1	3	3	4	4	3	3	5	1	1	29
Missing	-	-	-	6	3	1	1	-	-	7	-	-	18
<b>Month End Animal Count</b>	5	5	20	11	12	19	108	52	8	13	29	9	n/a
Fostered	-	1	-	1	-	1	1	-	2	1	-	2	9
Spayed/Neutered	3	5	2	2	1	-	-	-	-	-	-	-	13



## Animal Care Report December 2012







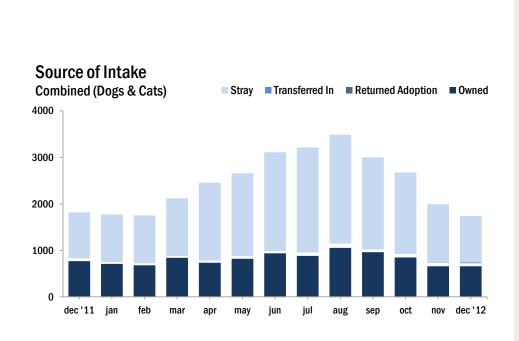
### **NOTES:**

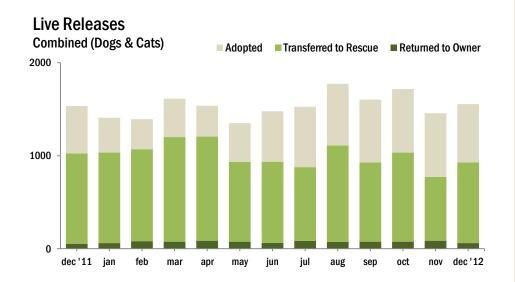
Live Release Rate, as dictated by the Asilomar Accords, the industry standard (see: asilomaraccords.org), is calculated by dividing Total Live Release (adoptions, transfers to partner organizations, and returns to owner) by Total Outcomes (adoptions, outgoing transfers, returns to owner, and euthanasias).

The Live Release Rate does not include animals that died or were lost in care, animals that were dead on arrival, or administrative transfers.



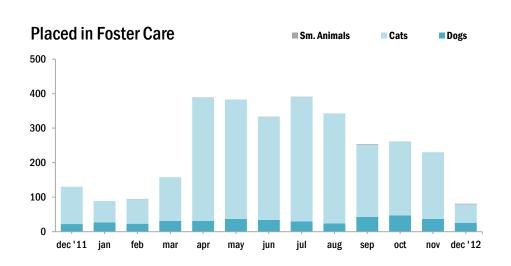
## Animal Care Report December 2012







### Animal Care Report December 2012



The Foster Care Program is one of the many life saving arms of ACCT Philly. The primary reason for foster care is to provide a temporary home for a potentially adoptable animal whose current condition is not manageable in a shelter setting and to alleviate overcrowding. ACCT Philly receives more animals than there is space, and so moving animals into foster homes not only saves them, but also ensures that newly arriving animals have cage space.

