ALL ANIMALS	Jan	Feb	Mar	Apr	May	Jun	Jul	Aug	Sept	Oct	Nov	Dec	YTD
Live Release Rate *	76%	78%	77%	73%									76%
Intake	1,847	1,860	2,246	2,618									8,571
Stray	1,081	1,111	1,327	1,820									5,339
Owner Surrendered	719	698	869	750									3,036
<b>Returned Adoption</b>	45	49	43	48									185
Transferred In	2	2	7	-									11
Live Release	1,452	1,453	1,681	1,644									6,230
Adopted	376	326	421	332									1,455
Returned to Owner	60	85	76	87									308
Transferred to Rescue	1,016	1,042	1,184	1,225									4,467
Euthanized	469	407	489	601									1,966
Died/Lost in Care	34	16	22	37									109
Died	26	16	19	28									89
Missing	8	-	3	9									20
Month End Animal Count	987	972	1,027	1,362									n/a
	501	012	1,021	1,002									ii/ u
Fostered	89	95	158	389									731
Spayed/Neutered	486	502	602	457									2,047

DOGS	Jan	Feb	Mar	Apr	May	Jun	Jul	Aug	Sept	<b>Oct</b>	Nov	Dec	YTD
Live Release Rate *	68%	68%	66%	66%									67%
Intake	787	786	817	758									3,148
Stray	414	421	402	382									1,619
Owner Surrendered	350	339	401	360									1,450
<b>Returned Adoption</b>	23	25	13	16									77
Transferred In	-	1	1	-									2
Live Release	509	535	554	494									2,092
Adopted	107	112	127	104									450
<b>Returned to Owner</b>	53	75	62	80									270
Transferred to Rescue	349	348	365	310									1,372
Euthanized	242	256	278	260									1,036
Died/Lost in Care	6	5	3	4									18
Died	4	5	2	2									13
Missing	2	-	1	2									5
Month End Animal Count	263	253	235	235									n/a
Fostered	27	23	31	31									112
Spayed/Neutered	141	154	160	137									592

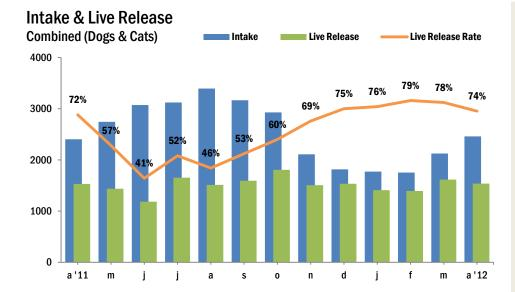
\* Live Release Rate = Live Release / (Live Release + Euthanized); see <u>asilomaraccords.org</u> for further information. The Live Release Rate does not include animals that died or were lost in care, or animals that were dead on arrival.

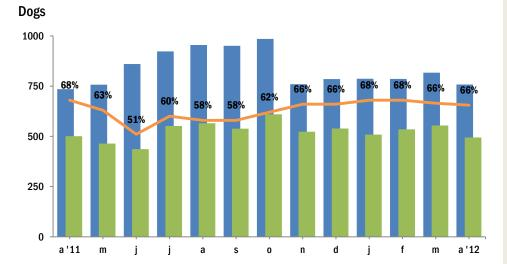
CATS	Jan	Feb	Mar	Apr	May	Jun	Jul	Aug	Sept	Oct	Nov	Dec	YTD
Live Release Rate *	82%	89%	86%	79%									84%
Intake	985	967	1,306	1,697									4,955
Stray	603	604	835	1,291									3,333
Owner Surrendered	358	339	438	374									1,509
<b>Returned Adoption</b>	22	24	30	32									108
Transferred In	2	-	3	-									5
Live Release	899	858	1,060	1,043									3,860
Adopted	267	211	286	227									991
Returned to Owner	7	6	14	7									34
Transferred to Rescue	625	641	760	809									2,835
Euthanized	197	105	171	285									758
Died/Lost in Care	28	10	18	24									80
Died	22	10	16	23									71
Missing	6	-	2	1									9
Month End Animal Count	719	714	772	1,116									3,321
Fostered	62	71	127	357									617
Spayed/Neutered	342	343	440	318									1,443

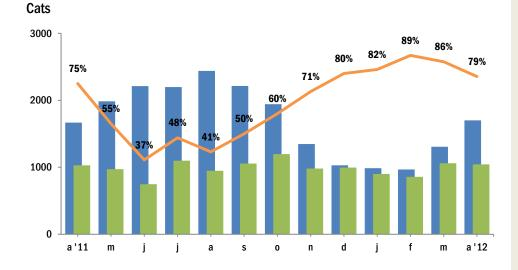
SMALL ANIMALS AND WILDLIFE	Jan	Feb	Mar	Apr	Мау	Jun	Jul	Aug	Sept	Oct	Nov	Dec	YTD
Live Release Rate *	60%	57%	63%	66%	may	2011	<b>J</b> ui	Aug	John		Nov	200	62%
Intake	75	107	123	163									468
Stray	64	86	90	147									387
Owner Surrendered	11	20	30	16									77
Returned Adoption	-	-	-	-									-
Transferred In	-	1	3	-									4
Live Release	44	60	67	107									278
Adopted	2	3	8	1									14
Returned to Owner	-	4	-	-									4
Transferred to Rescue	42	53	59	106									260
Euthanized	30	46	40	56									172
Died/Lost in Care	-	1	1	9									11
Died	-	1	1	3									5
Missing	-	-	-	6									6
Month End Animal Count	5	5	20	11									41
Fostered	-	1	-	1									2
Spayed/Neutered	3	5	2	2									12

\* Live Release Rate = Live Release / (Live Release + Euthanized); see <u>asilomaraccords.org</u> for further information. The Live Release Rate does not include animals that died or were lost in care, or animals that were dead on arrival.







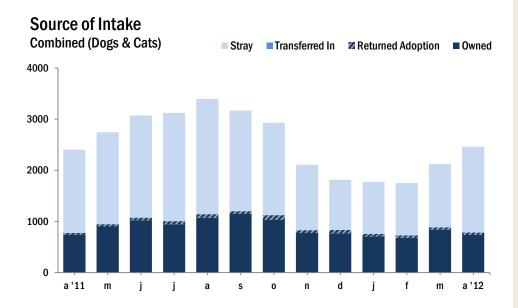


#### NOTES:

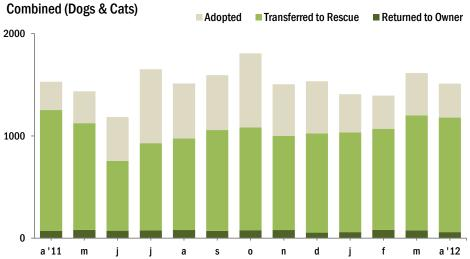
Live Release Rate, as dictated by the Asilomar Accords, the industry standard (see: asilomaraccords.org), is calculated by dividing Total Live Release (adoptions, outgoing transfers, and returns to owner) by Total Outcomes (adoptions, outgoing transfers, returns to owner, and euthanasias).

The Live Release Rate does not include animals that died or were lost in care, animals that were dead on arrival, or administrative transfers.

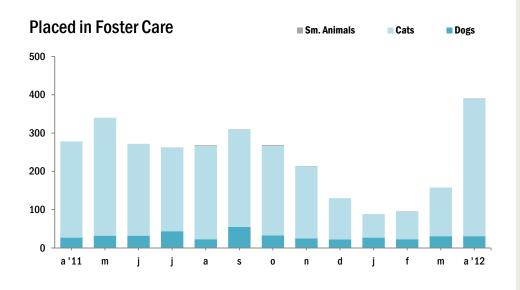




Live Releases







The Foster Care Program is one of the many life saving arms of ACCT Philly. The primary reason for foster care is to provide a temporary home for a potentially adoptable animal whose current condition is not manageable in a shelter setting and to alleviate overcrowding. ACCT Philly receives more animals than there is space, and so moving animals into foster homes not only saves them, but also ensures that newly arriving animals have cage space.

