PSPCA Animal Care and Control Team Monthly Animal Intake and Disposition Statistics MARCH 2012

INTAKE

Animal Intake

OUTCOME

| Live Release | Dogs | Cats | Other | Total Dog & Cat | Total All |
|-----------------------------------|------|-------|-------|---------------------------|--------------|
| Total Live Release | 554 | 1,060 | 67 | 1,614 | 1,681 |
| Adopted | 127 | 286 | 8 | 413 | 421 |
| Returned to Owner | 62 | 14 | - | 76 | 76 |
| Transferred to Rescue | 260 | 477 | 54 | 737 | 791 |
| Transferred to PSPCA [*] | 105 | 283 | 5 | 388 | 393 |

* Includes animals transferred for adoptions, medical care and cruelty investigations

| DOA Intake 83 101 27 1 | 184 211 | |
|------------------------|---------|--|
|------------------------|---------|--|

Total

2,123

1,237

839

43

4

Other Dog & Cat

123

-

30

90

3

Total

2,246

869

43

7

1,327

All

| Euth | anasia | |
|------|--------|--|
| | | |

| Total Euthanized | 278 | 171 | 40 | 449 | 489 |
|------------------|-----|-----|----|-----|-----|
| | | | | | |

SHELTER ANIMAL COUNT

Total Live Intake

Owner Surrendered

Returned Adoption

Transferred In

Stray

| _ | Dogs | Cats | Other | Total Dog & Cat | Total All |
|-------------------------|------|------|-------|---------------------------|--------------|
| Beginning Shelter Count | 253 | 715 | 5 | 968 | 973 |
| in Kennel | 158 | 110 | 3 | 268 | 271 |
| in Foster Care | 95 | 605 | 2 | 700 | 702 |
| | | | | | |
| | | | | | |

Dogs

817

401

13

402

1

Cats

438

30

835

3

1,306

| Ending Shelter Count | 235 | 772 | 20 | 1,007 | 1,027 |
|----------------------|-----|-----|----|-------|-------|
| in Kennel | 150 | 200 | 18 | 350 | 368 |
| in Foster Care | 85 | 572 | 2 | 657 | 659 |

Died or Lost in Shelter/Care

| Total Died/Lost | 86 | 119 | 28 | 205 | 233 |
|-----------------|----|-----|----|-----|-----|
| Died in Kennel | 2 | 5 | 1 | 7 | 8 |
| Died in Foster | - | 11 | - | 11 | 11 |
| Missing | 1 | 2 | - | 3 | 3 |
| DOA | 83 | 101 | 27 | 184 | 211 |

PSPCA Animal Care and Control Team Monthly Animal Intake and Disposition Statistics MARCH 2012

OUTCOMES OF PSPCA TRANSFERS

Of animals transferred to PSPCA Headquarters, the following outcomes were reported:

| | Dogs | Cats | Other | Total Dog & Cat | Total All |
|-----------------------|------|------|-------|---------------------------|--------------|
| Adopted | 56 | 197 | 2 | 253 | 255 |
| Returned to Owner | - | - | - | - | - |
| Transferred to Rescue | 13 | - | 3 | 13 | 16 |
| Euthanized | 1 | 3 | - | 4 | 4 |
| Died in Kennel | - | 1 | - | 1 | 1 |
| Missing | - | - | - | - | - |
| in Kennel | 35 | 82 | - | 117 | 117 |

LIVE RELEASE RATE

Live Release Rate, as dictated by the Asilomar Accords, is calculated by dividing Total Live Release (adoptions, outgoing transfers and return to owner/guardian) by the sum of Total Live Release and Total Euthanasia. Because Administrative Transfers represent database maintenance and not actual live releases, they are not included in Total Live Release. Additionally, in order to accurately represent the outcomes of animals in ACCT's care, those that were transferred to PSPCA Headquarters but were ultimately euthanized have been deducted from the ACCT Live Release Total and added to Euthanasia Total in the calculation. The Live Release Rate does not include 22 animals that died or were lost in the shelter/care, 211 animals that were dead on arrival, or 0 administrative transfers.

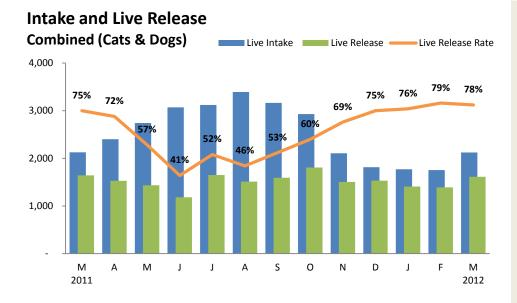
| | | | | Total | Total |
|-------------------|------|------|-------|-----------|-------|
| _ | Dogs | Cats | Other | Dog & Cat | All |
| Live Release Rate | 66% | 86% | 63% | 78% | 77% |

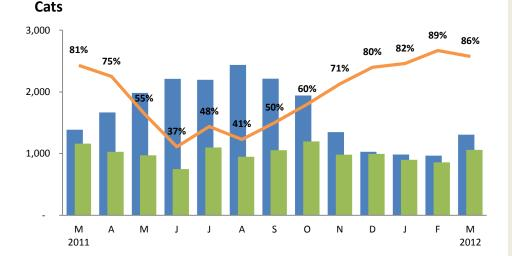
FOSTER CARE PROGRAM

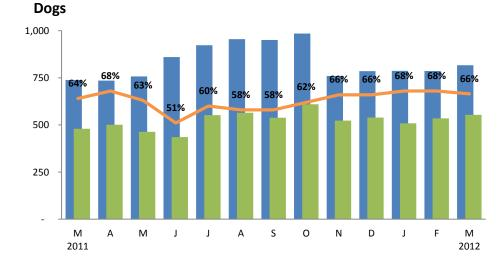
The ACCT Foster Program is one of the many life saving arms of the PSPCA. The primary reason for foster care is to provide a temporary home for a potentially adoptable animal whose current condition is not manageable in a shelter setting and to alleviate overcrowding. ACCT receives more animals than there is space, and so moving animals into foster homes not only saves them, but also ensures that newly arriving animals have cage space.

| | | | | Total | Total |
|-----------------------------|------|------|-------|-----------|-------|
| | Dogs | Cats | Other | Dog & Cat | All |
| Placed in Foster this Month | 31 | 127 | - | 158 | 158 |

ACCT Animal Intakes and Outcomes







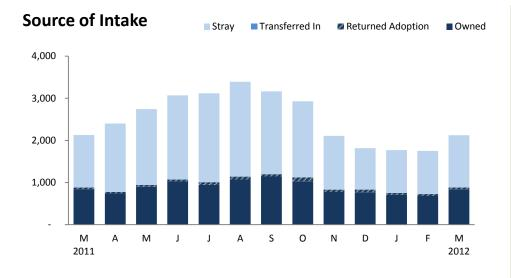
NOTES:

ACCT Animal Intakes and Outcomes includes only cats and dogs. For data including other animals (small mammals, exotics, wildlife, etc.) please see the attached spreadsheet.

Live Release Rate, as dictated by the Asilomar Accords, the industry standard (see: asilomaraccords.org), is calculated by dividing Total Live Release (adoptions, outgoing transfers, and return to owner) by Total Outcomes. Additional data is available on the attached spreadsheet.

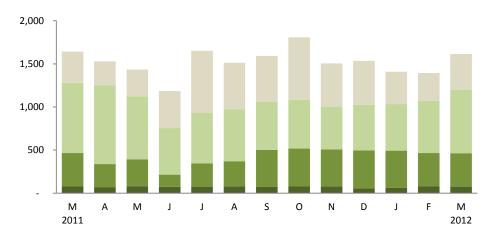
ACCT's Live Release Rate includes data on the disposition of animals transferred to PSPCA Headquarters.

Animal Care and Control Team powered by The Pennsylvania SPCA 111 W. Hunting Park Ave. Philadelphia PA 19140 267-385-3800 | info@acctphilly.org | www.acctphilly.org



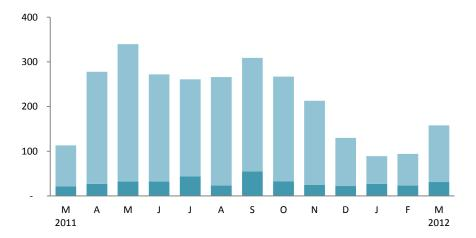
Live Release Destination

■ Returned to Owner ■ PSPCA ■ Rescue ■ Adopted





Cats Dogs



The ACCT Foster Care Program is one of the many life saving arms of the PSPCA. The primary reason for foster care is to provide a temporary home for a potentially adoptable animal whose current condition is not manageable in a shelter setting and to alleviate overcrowding. ACCT receives more animals than there is space, and so moving animals into foster homes not only saves them, but also ensures that newly arriving animals have cage space.

Animal Care and Control Team powered by The Pennsylvania SPCA 111 W. Hunting Park Ave. Philadelphia PA 19140 267-385-3800 | info@acctphilly.org | www.acctphilly.org